MISSOURI DEPARTMENT OF

Form MO-1040 Individual Income Tax Long Form



Electronic filing is fast and easy. Last year, 85 percent of Missouri Individual Income Tax Returns were filed electronically. See page 2 for details about how you can file electronically.



Sign up to receive updates!

Receive text or e-mail notifications each time the status of your return changes. See page 5 for more information.

Tax Deadline is April 15. See page 4 for extensions.



Electronic Filing Options for Federal and State E-File - Missouri, in cooperation with the Internal Revenue Service (IRS), offers a joint federal and state filing of individual income tax returns. There are two ways that you may e-file your federal and state income tax returns:

- 1) You can electronically file your federal and state returns online from websites provided by approved software providers. Many providers offer free filing if you meet certain conditions. A list of approved providers can be found at http://dor.mo.gov/personal/individual/.
- 2) You can have a tax preparer (if approved by the IRS) electronically file your federal and state returns for you, usually for a fee. A list of approved tax preparers can be found at http://dor.mo.gov/personal/individual/.

Benefits of Electronic Filing

Convenience: You can electronically file 24 hours a day, 7 days a week. If you electronically file **DO NOT** mail a copy of your return.

Security: Your tax return information is encrypted and transmitted over secure lines to ensure confidentiality.

Accuracy: Electronically filed returns have fewer errors than paper returns.

Direct Deposit: You can have your refund directly deposited into your bank account.

Proof of Filing: An acknowledgment is issued when your return is received and accepted.

Assistance with Preparing Your Tax Return

There are a large number of volunteer groups around Missouri providing tax assistance to elderly or lower income taxpayers. To locate a volunteer group near you that offers return preparation assistance:

- Call 800-906-9887 or 888-227-7669; or
- visit http://www.irs.gov/Individuals/Free-Tax-Return-Preparation-for-You-by-Volunteers.

You will find a larger volume of volunteer centers open during the filing season, which is typically January through April.

2-D Barcode Returns - If you plan to file a paper return, you should consider 2-D barcode filing. The software encodes all your tax information into a 2-D barcode, which allows your return to be



processed with fewer errors compared to traditional paper returns. If you use software to prepare your return, check our website for approved 2-D barcode software companies. Also, check out the Department's fill-in forms that automatically calculate and provide your return with a 2-D barcode. You can have your refund directly deposited into your bank account when you use the Department's fill-in forms.

If your form has a 2-D barcode, mail your return to the Department of Revenue address as indicated below:

Refund returns: P.O. Box 3222, Jefferson City, MO 65105-3222

- Refund returns claiming a property tax credit: P.O. Box 3385, Jefferson City, MO 65105-3385
- Balance due returns: P.O. Box 3370, Jefferson City, MO 65105-3370
- Balance due returns claiming a property tax credit: P.O. Box 3395, Jefferson City, MO 65105-3395

What's Inside

Achieving a Better Life
Experience (ABLE)
Address Change
Adjusted Gross Income
Federal and Missouri
Worksheet
Agriculture Disaster Relief
Amended Return
Amount Due
Bring Jobs Home Deduction
Business Income Deduction
Composite Return
Consumer's Use Tax
Credit Card Payment
Domicile
Depreciation Adjustment
Disabled, 100 Percent
Employee Stock Ownership Plan (ESOP)14
Enterprise or Rural Empowerment
Zone Income Modification 8
Estimated Tax
Declaration of
Underpayment Penalty 11, 37-41
Extension
Federal Income Tax
Filing Requirements
Filing Status
Fiscal Year Filers
When to File
Form MO-1040 Completion 6-12
Forms - To Obtain
Healthcare Sharing Ministry
Income Tax State
Individual Medical Accounts12, 13

Interest

Exempt Federal Obligations 13, 14
State and Local Obligations
Itemized Deduction 7, 8, 42, 43
Late Filing and Payment
Addition and Interest4
Payment Options 4, 11, 12
1040V4, 11, 48
Local Earnings Tax
Long-term Care Insurance 8
Lump Sum Distribution
Mailing Addresses
Military Income Deduction 8
Military Personnel 5, 7, 8, 13, 44
Missouri Taxpayer Bill of Rights
Missouri Withholding
Form 10999
Form W-2
Modifications to Income 12-14, 42
MOST, Missouri Education Deposit
MOST, Missouri Education Deposit Program, other qualified 529
MOST, Missouri Education Deposit Program, other qualified 529 plans11, 12, 42
MOST, Missouri Education Deposit Program, other qualified 529 plans11, 12, 42 Name, Address, etc.
MOST, Missouri Education Deposit Program, other qualified 529 plans11, 12, 42 Name, Address, etc. Deceased Taxpayer6
MOST, Missouri Education Deposit Program, other qualified 529 plans
MOST, Missouri Education Deposit Program, other qualified 529 plans
MOST, Missouri Education Deposit Program, other qualified 529 plans11, 12, 42 Name, Address, etc. Deceased Taxpayer6 Net Operating Loss12, 13 Non-obligated Spouse6 Nonresident
MOST, Missouri Education Deposit Program, other qualified 529 plans
MOST, Missouri Education Deposit Program, other qualified 529 plans
MOST, Missouri Education Deposit Program, other qualified 529 plans
MOST, Missouri Education Deposit Program, other qualified 529 plans.Name, Address, etc. Deceased TaxpayerDeceased TaxpayerNon-obligated SpouseNon-obligated SpouseDefinition5 Income Percentage7 Partner or S Corp Shareholder9 Nonresident Alien
MOST, Missouri Education Deposit Program, other qualified 529 plans
MOST, Missouri Education Deposit Program, other qualified 529 plans
MOST, Missouri Education Deposit Program, other qualified 529 plans
MOST, Missouri Education Deposit Program, other qualified 529 plans
MOST, Missouri Education Deposit Program, other qualified 529 plans

Railroad Retirement

Forms

MO-1040 15-19 MO-A 21-24 MO-CR 25-26 MO-NRI 27-29 MO-HEA 30 2018 Tax Chart 20 Qualified Health Insurance Worksheet 31 MO-PTS 32-33 MO-CRP 34
MO-HEA
Qualified Health Insurance Worksheet 31
MO-PTS 32-33
MO-CRP
MO-TC 35-36
MO-2210 37-41
Consumers Use Tax
MO-1040V

Do You Have the Correct Tax Book?

The Individual Income Tax Return (Form MO-1040) is Missouri's long form. It is a universal form that can be used by any taxpayer. If you do not have any of the special filing situations described below and you choose to file a paper tax return, try filing a short form. The short forms are less complicated and provide only the necessary information for specific tax filing situations.

You must file Form MO-1040 if at least one of the following applies:

- You or your spouse claim or file:
- a. a pension or social security/social security disability or military exemption or property tax credit and you also have other special filing situations. (If you do not have any other special filing situations described in this section, you can use the Missouri Individual Income Tax Return and Property Tax Credit Claim/Pension Exemption (Form MO-1040P) to file your taxes and claim the property tax credit/pension exemption.);
- b. miscellaneous income tax credits (taken on Form MO-TC);
- c. a credit for payment made with the filing of an Application for Extension of Time to File (Form MO-60),
- d. income from another state;
- e. an amended return;
- f. a nonresident entertainer or a professional athlete;
- g. a fiscal year return;
- h. a nonresident military service member stationed in Missouri and you or your spouse earned non-military income while in Missouri;
- i. a deduction for other federal tax (from Federal Form 1040 and applicable schedules. Lines 45, 46, 48, 59, 60b, and any recapture taxes on Line 64);

- j. a Health Care Sharing Ministry deduction;
- k. any military income earned while on active duty;
- I. the Bring Jobs Home tax deduction; or
- m. the Transportation Facilities deduction.
- You have any of the following Missouri modifications:
 - a. positive or negative adjustments from partnerships, fiduciaries, S corporations, or other sources;
- b. nonqualified distribution received from the Missouri Savings for Tuition Program (MOST), Missouri Education Deposit Program, or other qualified 529 plan;
- nonqualified distribution received from or exempt contributions made to Achieving a Better Life Experience (ABLE) program;
- d. interest on federal exempt obligations;
- e. interest on state and local obligations;
- f. capital gain exclusion;
- g. exempt contributions made to or earnings from the Missouri Savings for Tuition Program (MOST), Missouri Education Deposit Program, or other qualified 529 plans;
- h. enterprise zone or rural empowerment zone modification;
- i. negative adjustments related to bonus depreciation;
- j. net operating loss carryback/carryforward;
- k. combat pay included in federal adjusted gross income;
- I. agriculture disaster relief income; or
- m. Employee Stock Ownership Plan (ESOP).
- You owe a penalty for underpayment of estimated tax.
- You owe tax on a lump sum distribution included on Federal Form 1040, Line 11.
- You owe recapture tax on low income housing credit.

To Obtain Forms:

Visit our website at **http://dor.mo.gov/personal/individual/** to use the Department's form selector to obtain specific tax forms.

Important Filing Information

This information is for guidance only and does not state the complete law.

Filing Requirements

You do not have to file a Missouri return if you are not required to file a federal return. If you are required to file a federal return, you may not have to file a Missouri return if you:

- are a resident and have less than \$1,200 of Missouri adjusted gross income;
- are a nonresident with less than \$600 of Missouri income; or
- have Missouri adjusted gross income less than the amount of your standard deduction for your filing status.

Note: If you are not required to file a Missouri return, but you received a Form W-2 stating you had Missouri tax withheld, you must file your Missouri return to get a refund of your Missouri withholding. If you are not required to file a Missouri return and you do not anticipate an increase in income, you may change your Employee Withholding Allowance Certificate (Form MO W-4) to "exempt" so your employer will not withhold Missouri tax.

When to File

Calendar year taxpayers must file no later than **April 15, 2019**. Late filing will subject taxpayers to charges for interest and addition to tax. Fiscal year filers must file no later than the 15th day of the fourth month following the close of their taxable year.

Extension of Time to File

You are not required to file an extension if you do not expect to owe additional income tax or if you anticipate receiving a refund. If you wish to file a Missouri extension, and **do not** expect to owe Missouri income tax, you may file an extension by filing Form MO-60, Application for Extension of Time to File. An automatic extension of time to file will be granted until October 15, 2019.

If you receive an extension of time to file your federal income tax return, you will automatically be granted an extension of time to file your Missouri income tax return, provided you **do not** expect to owe any additional Missouri income tax. **Attach a copy of your federal extension (Federal Form 4868) with your Missouri income tax return when you file.**

If you expect to owe Missouri income tax, file Form MO-60 with your payment by the original due date of the return.

Remember: An extension of time to file does not extend the time to pay. A 5 percent addition to tax will apply if the tax is not paid by the original return's due date.

Late Filing and Payment

Simple interest is charged on all delinquent taxes. The rate will be updated annually and can be found on our website at **http://dor.mo.gov/personal/individual/**.

Four time of the diversion of the second s

For timely filed returns, an addition to tax of 5 percent (of the unpaid tax) is added if the tax is not paid by the return's due date.

For returns not filed by the due date, an addition to tax of 5 percent per month (of the unpaid tax) is added for each month the return is not filed. The addition to tax cannot exceed 25 percent.

If you are unable to pay the tax owed in full on the due date, please visit **http://dor.mo.gov/personal/individual/** for your payment options. If you are mailing a partial payment, please use the Individual Income Tax Payment Voucher (Form MO-1040V) found on page 48.

Where to Mail Your Return

If you are due a **refund** or have **no amount due**, mail your return and all required attachments to:

Department of Revenue P.O. Box 500 Jefferson City, MO 65106-0500.

If you have a **balance due**, mail your return, payment, and all required attachments to:

Department of Revenue P.O. Box 329 Jefferson City, MO 65107-0329.

2-D barcode returns, see page 2.

Dollars and Cents

Rounding is required on your tax return. Zeros have been placed in the cents columns on your return. For 1 cent through 49 cents, round down to the previous whole dollar amount. For 50 cents through 99 cents, round up to the next whole dollar amount.

Example: Round \$32.49 down to \$32.00 Round \$32.50 up to \$33.00

Report of Changes in Federal Taxable Income

When your federal taxable income or federal tax liability is changed as a result of an audit or notification by the Internal Revenue Service, or if you file an amended federal income tax return, you must report such change by filing an amended Missouri income tax return with the Department of Revenue within 90 days of the change. Failure to notify the Department of Revenue within the 90 day period extends the statute of limitations to one year after the Department of Revenue becomes aware of such determination. You will be subject to interest and addition to tax if you owe additional tax to Missouri.

Amended Return

To file an amended individual income tax return, use Form MO-1040. Select the box at the top of the form. Complete Forms MO-1040 and the Individual Income Tax Adjustments (Form MO-A), pages 1-4, using corrected figures. **Attach all schedules along with a copy of your federal changes and your Federal Form 1040X**. If you are due a refund, mail to: Department of Revenue, P.O. Box 500, Jefferson City, MO 65106-0500. If you have an amount due, mail to Department of Revenue, P.O. Box 329, Jefferson City, MO 65107-0329.

Composite Return

Businesses filing a composite return on behalf of their nonresident partners or shareholders should use Form MO-1040. Attach a schedule listing the name, address, identification number, and amount of each nonresident partner or shareholder's income from Missouri sources to Form MO-1040. Select the composite return box at the top of Form MO-1040. Refer to Missouri Regulation 12 CSR 10-2.190 and the Instructions for Composite Individual Return for Nonresident Partners or Shareholders (Form 5677) at http://dor.mo.gov/forms for complete filing instructions. Note: The tax rate for a composite return is 5.9 percent.

Fill-in Forms That Automatically Calculate

Visit **http://dor.mo.gov/personal/individual/** to enter your tax information and let us do the math for you. No calculation errors means faster processing. Just print, sign, and mail the return. These forms contain a 2-D barcode at the top right portion of the form. This allows quicker processing of your return.

Missouri Return Inquiry

To check the status of your **current year return** 24 hours a day, please visit our website at **http://dor.mo.gov/personal/individual**/ or call our automated individual income tax inquiry line at (573) 526-8299. To obtain the status of your return, you must know the following information: 1) the first social security number on the return; 2) the filing status shown on your return; and 3) the exact amount of the refund or balance due in whole dollars. Once this information is validated using the Missouri Return Inquiry System on our website, you will be given the option to sign up for text or email notifications. This will allow you to be notified each time the status of your tax return changes as it is being processed by the Department of Revenue.

Resident

A resident is an individual who either 1) maintained a domicile in Missouri or 2) did not maintain a domicile in Missouri but did have permanent living quarters and spent more than 183 days of the taxable year in Missouri.

Exception: An individual domiciled in Missouri who did not maintain permanent living quarters in Missouri, did maintain permanent living quarters elsewhere, and spent 30 days or less of the taxable year in Missouri is not a resident.

Domicile: The place an individual intends to be his or her permanent home; a place that he or she intends to return to when absent. A domicile, once established, continues until the individual moves to a new location with the true intention of making his or her permanent home there. An individual can have only one domicile at a time.

Nonresident

A nonresident is an individual who does not meet the definition of resident. If required to file, nonresidents with income from another state must use the Missouri Income Percentage (Form MO-NRI) to determine income percentages.

Nonresident Alien Special Filing Instructions

If you do not have a social security number, enter your identifying number in the social security number space provided. Enter on Form MO-1040, Line 1 the amount from Federal Form 1040NR, Line 36 or Federal Form 1040NR-EZ, Line 10.

Filing Status

If you selected Box 2 on the Federal Form 1040NR; or Box 1 on Federal Form 1040NR-EZ, select Single as your filing status on Form MO-1040.

If you selected Box 5 and did not claim your spouse as an exemption on Federal Form 1040NR, or if you selected Box 2 on Federal Form 1040NR-EZ, select Married Filing Separate as your filing status on Form MO-1040.

If you selected Box 6 on Federal Form 1040NR, select Qualifying Widow as your filing status on Form MO-1040.

Itemized Deductions

Nonresident aliens who are required to itemize their deductions for federal purposes must also itemize deductions on their Missouri return. Visit **http://dor.mo.gov/personal/individual/** for more detailed information and Frequently Asked Questions.

Federal Tax Deduction

Enter on Form MO-1040, Line 9 the amount from Federal Form 1040NR, Line 53 minus Line 43, 44, 65, and any amount from Form 8885 included in Line 69; or the amount from Federal Form 1040NR-EZ, Line 15.

Enter on Form MO-1040, Line 10, the amount from Federal Form 1040NR, Lines 43, 44, 46, 57, and 59b.

For all other lines of Form MO-1040, see instructions starting on page 6.

Part-Year Resident

All income earned while living in Missouri is taxable to Missouri. A part-year resident may determine to be taxed as a resident for the entire year by using the Credit for Income Taxes Paid to Other States or Political Subdivisions (Form MO-CR) to claim a credit for taxes paid to another state on the income earned while living in Missouri. Or a part-year resident may use Form MO-NRI to determine their income percentage based on the income earned while living in Missouri.

Military Personnel

The Servicemembers Civil Relief Act prevents military personnel from being taxed on military income by any state other than their home of record state. The Military Spouses Residency Relief Act prevents income earned by service-members' spouses from being taxed by any state other than their state of residence. If you are a member of any active duty component of the Armed Forces of the United States you may be eligible for an income deduction. See Line 16 instructions for more information.

Missouri Home of Record - If you entered the Armed Forces in Missouri, your home of record is presumed to be Missouri and you are presumed to be domiciled in Missouri.

Missouri Home of Record (Stationed Outside Missouri) - If you: (a) maintained no permanent living quarters in Missouri during the year; (b) maintained permanent living quarters elsewhere; and (c) did not spend more than 30 days of the year in Missouri, you are considered a nonresident for tax purposes and your military pay, interest, and dividend income are not taxable to Missouri. Complete Form MO-NRI and attach to Form MO-1040.

Note: If your spouse remains in Missouri more than 30 days while you are stationed outside Missouri, your total income, including your military pay, is taxable to Missouri. If you are the spouse of a military servicemember, are living outside of Missouri and Missouri is your state of residence, any income you earn is taxable to Missouri. If you earn more than \$1,200 you must file Form MO-1040.

Missouri Home of Record (Stationed in Missouri) - If your home of record is Missouri and you are stationed in Missouri due to military orders, all of your income, including your military pay, is taxable to Missouri.

Missouri Home of Record (Entering or Leaving the Military) - If you are entering or leaving the military, Missouri is your home of record, and you spend more than 30 days in Missouri, your total income, including your military pay, is taxable to Missouri.

Non-Missouri Home of Record (Stationed in Missouri) - The military pay of nonresident military personnel stationed in Missouri due to military orders is not taxable to Missouri. If you are a servicemember and earned only military income while stationed in Missouri, complete a No Return Required-Military Online Form by visiting http://dor.mo.gov/personal/individual/.

If you are a military servicemember and earned \$600 or more in Missouri in non-military income, this non-military income is taxable to Missouri and cannot be subtracted from your federal adjusted gross income on your Form MO-1040.

If you are the spouse of a military servicemember, are in Missouri because the military servicemember is stationed in Missouri on military orders, and your state of residence is another state, any income earned by you is not taxable to Missouri. However, if you earn more than \$600 you must file Form MO-1040 and provide verification of your state of residence. Acceptable verification may include any of the following from your state of residence: a copy of your 2018 state income tax return, 2018 property tax receipts, current driver license, vehicle registration, or voter identification card. You must report the military pay of the servicemember and your income on Form MO-A, Part 1, Line 10, as a "Military (Nonresident)" subtraction to your federal adjusted gross income. For additional information visit **http://dor.mo.gov/personal/individual/**.

Other State Income

You must begin Form MO-1040 with your total federal adjusted gross income, as reported on your federal return. Lines 1 through 24 of the return are computed as if you are a full-year resident. Tax (Line 24) is computed on all your income, and may then be reduced by a resident credit (Line 25), or by a Missouri income percentage (Line 26). The result is a prorated Missouri tax liability (Line 27) based only on the income earned in Missouri. See page 9, Lines 25 and 26.

Declaration of Estimated Tax

Residents and nonresidents are required to make a declaration of estimated tax if their Missouri estimated tax is expected to be at least \$100. If you are required to make estimated tax payments, you must do so by remitting your tax payment along with an Estimated Tax Declaration for Individuals (Form MO-1040ES).

Address Change

Visit http://dor.mo.gov/personal/individual/ to obtain an official address change form to change your address with the Department. Address change requests should be mailed to: Department of Revenue, P.O. Box 2200, Jefferson City, MO 65105-2200. This will help forward any refund check or correspondence to your new address.

You may complete our online address change form by visiting http://dor.mo.gov/personal/individual/.

Consumer's Use Tax

Use tax is imposed on the storage, use or consumption of tangible personal property in this state. The state use tax rate is 4.225 percent. Cities and counties may impose an additional local use tax. Use tax does not apply if the purchase is subject to Missouri sales tax or otherwise exempt. A purchaser is required to file a use tax return if the cumulative purchases on which tax was not paid to the state exceeds \$2,000 in a calendar year. You can use the Individual Consumer's Use Tax Return (Form 4340), located on page 47. The due date for Form 4340 is April 15, 2019.

Form MO-1040

Important: Complete your federal return first.

If you are filing a fiscal year return, indicate the beginning and ending dates on the line provided near the top of Form MO-1040.

Filing Status

Select the same filing status on your Missouri return as claimed on the federal return. If on your federal return, you selected the checkbox "Someone can claim you as a dependent," you will select "claimed as a dependent" on the Form MO-1040.

Age 62 Through 64

If you or your spouse were ages 62, 63, or 64 by December 31, 2018, select the appropriate box.

Age 65 or Older or Blind

If you or your spouse were age 65 or older or blind and qualified for these deductions on your 2018 federal return, select the appropriate boxes.

100 Percent Disabled Person

You may select the 100 percent disabled box if you or your spouse are unable to engage in any substantial gainful activity by reason of any medically determinable physical or mental impairment that can be expected to result in death or has lasted or can be expected to last for a continuous period of not less than 12 months. A claimant is not required to be gainfully employed prior to such disability to qualify for a property tax credit. Visit http://dor.mo.gov/personal to learn more about the property tax credit claim.

Non-Obligated Spouse

You may select the non-obligated spouse box if your spouse owes the state of Missouri any child support payments, back taxes, student loans, etc., and you do not want your portion of the refund used to pay the amounts owed by your spouse. Debts owed to the Internal Revenue Service (IRS) are **excluded** from the non-obligated spouse apportionment.

Name, Address, Etc.

Print or type your name(s), address, and social security number(s) in the spaces provided on the return.

If the taxpayer or spouse died in 2018, select the appropriate box. If a refund is due to a deceased taxpayer, attach a copy of Federal Form 1310 and death certificate.

Figure Your Missouri Adjusted Gross Income

Missouri requires the division of income between spouses. Taxpayers filing a combined return pay less tax by dividing the income between spouses and then determining the tax amount for each person's income. You must begin your Missouri return with your total federal adjusted gross income, even if you have income from a state other than Missouri.

Line 1 - Federal Adjusted Gross Income

If your filing status is "**married filing combined**" and both spouses are reporting income, use the worksheet on page 7 to split income between you and your spouse. The combined income for you and your spouse must equal the total federal adjusted gross income you reported on your federal return. For **all other filing statuses**, use the chart below to determine your federal adjusted gross income.

If you include loss(es) of \$1,000 or more on Line 1, you must attach a copy of Federal Form 1040 (pages 1 and 2).

Federal Form	Line
Federal Form 1040	Line 7
Federal Form 1040X	Line 1

Missouri Modifications

Before completing Lines 2, 3, and 4, read the Information to Complete Form MO-A, Part 1, pages 12 through 14 and 42.

Line 2 - Total Additions

Enter the total additions amount from Form MO-A, Part 1, Line 7.

Line 4 - Total Subtractions

Enter the total subtractions amount from Form MO-A, Part 1, Line 18.

Worksheet for Line 1 - Instructions for Completing the Adjusted Gross Income Worksheet

Missouri law requires a combined return for married couples filing together. A combined return means taxpayers are required to split their total federal adjusted gross income (including other state income) between spouses when beginning the Missouri return.

Splitting the income can be as easy as adding up your separate Form(s) W-2 and 1099. Or it may require allocating to each spouse the percentage of ownership in jointly held property, such as businesses, farm operations, dividends, interest, rent, and capital gains or losses. State refunds should be split based on each spouse's 2017 Missouri tax withheld, less each spouse's 2017 tax liability. The result should be each spouse's portion of the 2017 refund. Taxable social security benefits must be allocated by each spouse's share of the benefits received for the year.

The worksheet below lists income that is included on your federal return, along with federal line references. Find the lines that apply to your federal return, split the income between you and your spouse, and enter the amounts on the worksheet. When you have completed the worksheet, transfer the amounts from Line 18 to Form MO-1040, Lines 1Y and 1S. **Note:** Remember, the income listed separately on Line 18 of this worksheet must equal your total federal adjusted gross income when added together.

Adjusted Gross Income Worksheet for Combined Return	Federal Form 1040 Line No.	Y - Yourself		S - Spouse
1. Wages, salaries, tips, etc	1	00	1	00
2. Taxable interest income	2b	00	2	00
3. Dividend income	3b	00	3	00
4. State and local income tax refunds (from schedule 1)	10	00	4	00
5. Alimony received (from schedule 1)	11	00	5	00
6. Business income or (loss) (from schedule 1)	12	00	6	00
7. Capital gain or (loss) (from schedule 1)	13	00	7	00
8. Other gains or (losses) (from schedule 1)	14	00	8	00
9. Taxable IRA distributions	4b	00	9	00
10. Taxable pensions and annuities	4b	00	10	00
11. Rents, royalties, partnerships, S corporations, trusts, etc. (from schedule 1)	17	00	11	00
12. Farm income or (loss) (from schedule 1)	18	00	12	00
13. Unemployment compensation (from schedule 1)	19	00	13	00
14. Taxable social security benefits	5b	00	14	00
15. Other income (from schedule 1)	21	00	15	00
16. Total (add Lines 1 through 15)		00	16	00
17. Less: federal adjustments to income (from schedule 1)	36	00	17	00
18. Federal adjusted gross income (Line 16 less Line 17)				
Enter amounts here and on Lines 1Y and 1S, Form MO-1040	7	00	18	00

Line 7 - Income Percentages

To calculate your income percentage for Line 7, complete the chart below if both spouses have income.

Yourself		divided by
	Line 6	=
<u>Spouse</u>	Line 5S	divided by
-	Line 6	=

The total entered on Line 7 must equal 100 percent - round to the nearest percentage. (Example: 84.3 percent would be shown as 84 percent, and 97.5 percent would be shown as 98 percent.) Lines 7Y and 7S must equal 100 percent.

Note: If one spouse has negative income and the other spouse has positive income (example: your income is – \$15,000 and your spouse's income is \$30,000), enter zero percent on Line 7Y and 100 percent on Line 7S. If nothing is entered, the Department will consider this to be 100 percent.

Figure Your Taxable Income

Line 8 - Pension and Social Security/Social Security Disability/Military Exemption

If you or your spouse received a public, private, or military pension, social security or social security disability, complete Form MO-A, Part 3. Enter the amount from Form MO-A, Part 3, Total Exemption on MO-1040, Line 8. **Attach a copy of your federal return (pages 1 and 2), Forms 1099-R, and SSA-1099.**

Line 9 - Tax From Federal Return

Use the chart in next column to locate your tax on your federal return. Do not enter your federal income tax withheld as shown on your Form(s) W-2 or federal return.

If you have an earned income credit, you must subtract the credit from the tax on your federal return. If a negative amount is calculated, enter "0". If you used a method other than the federal tax table to determine your federal tax, attach the appropriate schedule.

Federal Form	Line Numbers
1040	Line 13 minus Line 45, 46, 17a,17c, 70, and
	any amount from Form 8885 on Line 74,
	plus any deferred Transition Tax under
	Section 956(i) of the Internal Revenue Code.
1040X	Line 8 minus Lines 14 and 15, except
	amounts from Forms 2439 and 4136.

Note: At the time the Department printed their tax booklets, the Internal Revenue Service had not finalized the 2018 federal income tax forms.

Line 10 - Other Federal Tax

Enter the total amount of Lines 45, 46, 48, 59, 60b, and any recapture taxes included on Line 64 of Federal Form 1040. For amended returns enter the other taxes reported on Line 10 of Federal Form 1040X except: **do not include** self-employment tax, FICA tax, or railroad retirement tax on this line. **Attach a copy of your federal return (pages 1 and 2) and applicable schedules. Attach a copy of Federal Form(s) 4255, 8611, or 8828 if claiming recapture taxes.**

Line 12 - Federal Income Tax Deduction

If you selected any filing status other than married filing combined on Form MO-1040, your federal tax deduction may not exceed \$5,000. If you selected married filing combined, your federal tax cannot exceed \$10,000.

Line 13 - Standard or Itemized Deductions

Standard Deductions: If you claimed the standard deduction on your federal return, enter the standard deduction amount for your filing status. The amounts are listed on Form MO-1040, Line 13.

Use the chart below to determine your standard deduction if you or your spouse selected any of the boxes for 65 or older, blind or claimed as a dependent.

Federal Form	Line Numbers
1040	Line 8
1040X	Line 2

Itemized Deductions: If you itemized on your federal return, you may want to itemize on your Missouri return or take the standard deduction, whichever results in a higher deduction. If you were **required** to itemize on your federal return, you must itemize on your Missouri return. To figure your itemized deductions, complete the Form MO-A, Part 2. **Attach a copy of your federal return (pages 1 and 2) and Federal Schedule A.**

Line 14 - Long-Term Care Insurance Deduction

If you paid premiums for qualified long-term care insurance in 2018, you may be eligible for a deduction on your Missouri income tax return. Qualified long-term care insurance is defined as insurance coverage for at least 12 months for long-term care expenses should such care become necessary because of a chronic health condition or physical disability, including cognitive impairment or the loss of functional capacity, thus rendering an individual unable to care for themselves without the help of another person. Complete the worksheet below only if you paid premiums for a qualified long-term care insurance policy; and the policy is for at least 12 months coverage.

Note: You cannot claim a deduction for amounts paid toward death benefits or extended riders.

Worksheet for Long-Term Care Insurance Deduction

A. Enter the amount paid for qualified long-term care insurance policyA) \$
If you itemized on your federal return and your federal itemized deductions included medical expenses, go to Line B. If not, skip to H.
B. Enter the amount from Federal Schedule A, Line 4B) \$
C. Enter the amount from Federal Schedule A, Line 1C) \$
D.Enter the amount of qualified long-term care included on Line C D) \$
E. Subtract Line D from Line C E) \$
F. Subtract Line E from Line B. If amount is less than zero, enter "0". F) \$
G.Subtract Line F from Line A G) \$
H.Enter Line G (or Line A if you did not have to complete Lines B through G) on Form MO-1040, Line 14.

Attach a copy of your Federal Form 1040 (pages 1 and 2) and Federal Schedule A (if you itemized your deductions).

Line 15 - Health Care Sharing Ministry

If you made contributions to a qualifying health care sharing ministry, enter the amounts you paid in 2018 on Line 15. **Do not** include amounts excluded from your federal taxable income.

Line 16 - Military Income Deduction

Enter the amount of military income earned as a member of any **active duty** component of the Armed Forces of the United States. This includes being ordered to federal active duty status under 10

USC or 32 USC, participating in Annual Training (typically two weeks a year), and participating in other active training or schools, except for Inactive Duty for Training. This amount may not include military income earned during State Active Duty. This amount must be included in your federal adjusted gross income and not previously taken as a deduction or subtraction.

You should submit appropriate documentation to verify your military income deduction. Please include copies of all your Leave and Earnings Statement which validates how long you were on active duty for training or annual training and the amount you earned on active duty for training or on annual training. Failure to attach the requested documentation may result in the disallowance of this deduction. If you have additional questions about this deduction, you may contact the Department's military liaison at military@dor.mo.gov.

Line 17 - Bring Jobs Home Deduction

If you or your spouse accrued expenses associated with relocating a business to Missouri, you may be eligible for this deduction (if approved by the Department of Economic Development). The deduction is equal to 50 percent of the eligible in-sourcing expenses and cannot exceed your Missouri adjusted gross income. For additional information please visit **http://ded.mo.gov** or contact the Missouri Department of Economic Development at P.O. Box 118, Jefferson City, MO 65102-0118.

Line 18 - Transportation Facilities Deduction

Taxpayers must receive approval from the Missouri Department of Economic Development to claim one of the following Transportation Facilities deductions: (A) Port Cargo Expansion; (B) International Trade Facility; and (C) Qualified Trade Activities. Select the appropriate deduction and enter the approved amount on Line 18. **Note:** The Qualified Trade Activities deduction cannot exceed 50 percent of the taxpayer's Missouri adjusted gross income.

Line 20 - Subtotal

Subtract Line 19 from Line 6. If less than zero, enter "0". **Do not** enter a negative amount.

Line 22 - Enterprise Zone Income or Rural Empowerment Zone Modification

To claim the Enterprise Zone Income or Rural Empowerment Zone Modification, you must first receive notification of approval from the **Department of Economic Development.**

Enterprise Zone Income Modification: If you or your spouse have exempt income from a business facility located in an enterprise zone that has been approved by the Department of Economic Development, enter one-half of the Missouri taxable income attributed to the new business facility in the enterprise zone (refer to the Worksheet for Calculating Business Facility Credit, Enterprise Zone Modification and Enterprise Zone Credit Form 4354) on Line 22.

Rural Empowerment Zone Modification: If you or your spouse have exempt income from a new business facility located within a rural empowerment zone that has been approved by the Department of Economic Development, enter the Missouri taxable income attributed to a new business facility in a rural empowerment zone on Line 22.

Visit **http://ded.mo.gov** for additional information on either modification, or contact the Department of Economic Development, Incentives Section, P.O. Box 118, Jefferson City, MO 65102-0118.

Figure Your Tax

Line 24 - Missouri Tax

Calculate your tax by using your taxable income from Form MO-1040, Line 23Y and 23S, the Tax Rate Chart (page 20, Section A), and Tax Calculation Worksheet (page 20, Section B).

Lines 25 and 26 - Resident Credit or Missouri Income Percentage

A taxpayer filing as a resident who paid taxes to another state or political subdivision may take a credit for tax paid by using Form MO-CR. A taxpayer filing as a nonresident may calculate their Missouri income percentage by using the Form MO-NRI. A Form MO-CR and a Form MO-NRI may not be used by the same taxpayer on Form MO-1040. (If filing a combined return, one spouse may use Form MO-NRI and the other spouse may elect to use Form MO-CR). See Lines 25 and 26. For more information and examples, visit http://dor.mo.gov/personal/individual/. Attach a copy of your other state or political subdivision's return.

Line 25 - Missouri Resident(s)

You should take the resident credit (Form MO-CR) if:

- you are a full-year Missouri resident; and
- you paid income tax to other state(s) or political subdivisions.

Line 26 - Nonresident(s)

You should determine your Missouri income percentage (Form MO-NRI) if:

- you are a nonresident; and
- you had income from other state(s) or political subdivisions.

The amount on Line 26 should be 100 percent unless you use Form MO-NRI and determine a lesser percentage. If you do not enter a percentage on Line 26, your tax will be based on all of your income, regardless of where it was earned.

Line 25 or 26 - Part-Year Resident(s)

You may take either the resident credit **or** the Missouri income percentage. Complete both Forms MO-CR and MO-NRI and use the one that is to your advantage. All income earned while living in Missouri is taxable to Missouri. **Attach a copy of your other state or political subdivision's return.**

Line 28 - Tax on Lump Sum Distributions and Recapture Tax on Missouri Low Income Housing Credits

Lump Sum Distributions. A taxpayer who receives a lump sum distribution may be required to file Federal Form 4972. Because this income is not included in your Missouri adjusted gross income, a separate calculation must be made to compute the Missouri tax on this distribution. You are subject to the tax if your state of legal residence was Missouri at the time you received the lump sum distribution. The amount of tax is 10 percent of your federal tax liability on the distribution received in 2018. You must compute this tax by multiplying the amount shown as tax on a Lump Sum Distribution (Federal Form 4972) by 10 percent. For example, if your Federal Form 1040, Line 11 includes \$1,000 tax as a result of a Lump Sum Distribution (Federal Form 4972), the amount of tax on Form MO-1040, Line 28, would be \$100. Select the Lump Sum Distribution box on Line 28. **Attach a copy of Federal Form 4972**.

Recapture Tax. If you are required to recapture a portion of any federal low income housing credits taken on a low income housing project, you are also required to recapture a portion of any state

credits taken. The state recapture amount is the proportion of the state credit that equals the proportion the federal recapture amount bears to the original federal low income housing credit amount. Attach a copy of your federal return (pages 1 and 2) and Federal Form 8611.

Figure Your Payments and Credits

Line 31 - Missouri Withholding

Include only Missouri withholding as shown on your Form(s) W-2, 1099, or 1099-R. **Do not include withholding for federal taxes**, **local taxes**, city earnings taxes, other state's withholding, or payments submitted with a Statement of Income Tax Payments for Nonresident Individual Partners or S Corporation Shareholders (Form MO-2NR) or a Statement of Income Tax Payments for Nonresident Entertainers (Form MO-2ENT). Attach a copy of all Form(s) W-2 and 1099. See Diagram 1, Form W-2, on page 20.

Line 32 - Estimated Tax Payments

Include any estimated tax payments made on your 2018 return and any overpayment applied from your 2017 Missouri return.

Line 33 - Nonresident Partner or S Corporation Shareholder Tax Withheld

Include the payments from your distributive share by the partnership or S corporation, if you are a nonresident partner or S corporation shareholder as shown on Form(s) MO-2NR and the Nonresident Partnership Form (Form MO-NRP). Attach Form(s) MO-2NR and MO-NRP.

Line 34 - Nonresident Entertainer Tax Withholding

Include your share of the payments from gross earnings as a nonresident entertainer, as shown on Form(s) MO-2ENT, Line 7. Attach a schedule showing the date(s) and place(s) of the performance(s), the nonresident entertainer entity's name, and how your share of the amount paid was calculated. **Attach Form(s) MO-2ENT**.

Line 35 - Extension of Time to File

If you filed for an extension of time to file, enter on Line 35 the amount you paid to the Department of Revenue with Form MO-60.

Line 36 - Miscellaneous Tax Credits

You may be eligible for certain tax credits. The total amount of tax credit is computed by completing Form MO-TC. Enter the total tax credit amount from Form MO-TC, Line 13 on Form MO-1040, Line 36. Attach Form MO-TC, along with any applicable schedules, certificates, and federal form(s). You can find a list of available credits and the agency to contact for information, forms, and approval to claim each credit on the Form MO-TC, located on page 36.

Line 37 - Property Tax Credit

Complete the Property Tax Credit Schedule (Form MO-PTS) to determine the amount of your property tax credit. See information to complete Form MO-PTS on pages 44-46.

Line 39 - Amended Return Only: Payment on Original Return

Enter any payment(s) applied to your original filed return including any penalties and interest.

Line 40 - Amended Return Only: **Overpayment on Original Return**

Enter the overpayment claimed or adjusted on your original return including interest.

Indicate the Reason for **Amending Your Return:**

Select the box relating to why you are filing an amended return.

- Box A Select Box A (federal audit) if you have knowledge or have received a notice that your federal return you previously filed was incorrect, or if the Internal Revenue Service adjusted your original return. You must attach a copy of your amended federal return or a copy of your revenue agent's report. Enter the month, day, and year your audit was finalized.
- Box B Select Box B if you have a net operating loss carryback on your amended return. Indicate the year your loss occurred.
- Box C Select Box C if you have an investment tax credit carryback on your amended return. Indicate the year your credit occurred.
- Box D Select Box D if you are filing an amended Missouri return as a result of filing an amended federal return. Enter the month, day, and year you filed your amended federal return.

Figure Your Refund or Amount Due

Line 42 - Overpayment

If Line 38 is larger than Line 30, or on an amended return, Line 41 is larger than Line 30, enter the difference (overpayment) on Line 42. All or a portion of an overpayment can be refunded to you.

Line 43 - Apply Overpayment to Next Year's Taxes

You may apply any portion of your refund to next year's taxes.

Line 44 - Trust Funds

You may donate part or all of your overpaid amount or contribute additional payments to any of the nine trust funds listed on Form MO-1040 or any two additional trust funds.



Children's Trust Fund - Children's Trust Fund, Missouri's Foundation for Child Abuse Prevention, is a non-profit organization dedicated to the vision of children free to

grow and reach their full potential in a nurturing and healthy environment free from child abuse and neglect. For more information please contact the Children's Trust Fund www.ctf4kids.org or call 888-826-5437. (Minimum contribution: \$2, or \$4 if married filing combined)



Veterans Trust Fund – The Missouri Veterans Commission's Veterans Trust Fund is a means by which individuals and corporations may donate money to expand and improve services to veterans in Missouri. Contributions may be made at any time directly to: Veterans Trust Fund c/o The Missouri Veterans

Commission, P.O. Drawer 147, Jefferson City, MO 65102-0147 or call (573) 751-3779. (Minimum contribution: \$2, or \$4 if married filing combined)



Elderly Home Delivered Meals Trust Fund - The Elderly Home Delivered Meals Trust Fund supports the home delivered meals program for Missouri's home-bound senior

citizens, helping them to continue to live independently in their homes. The need for home delivered meals increases yearly as persons are living longer and may need assistance. Please visit http://health.mo.gov/seniors/aaa/index.php for more information. (Minimum contribution \$2, or \$4 if married filing combined)

Missouri National Guard Trust Fund – The Missouri National Guard Trust Fund expands the capability to provide and coordinate Military Funeral Honors Ceremonies for veterans of Missouri and veterans buried in Missouri who have served their country in an honorable manner. Contributions may be made at any time directly to Missouri National Guard Trust Fund, ATTN: IFMO-J1/ SSH, 2302 Militia Drive, Jefferson City, MO 65101-1203 or call (573) 638-9663. (Minimum contribution: \$2, or \$4 if married filing combined)

Workers' Memorial Fund - This fund has been established to Workers create a permanent memorial for all workers who suffered a job related death or injuries that resulted in a permanent disability while on the job in Missouri. Requests for information and contributions may be made at any time to: Workers' Memorial Fund, Attn: Director's office, 412 E Dunklin St., Jefferson City, MO 65101. (Minimum contribution: \$1, or \$2 if married filing combined)



Childhood Lead Testing Fund – Activities supported by this fund ensure that Missouri children at risk for lead poisoning are tested and receive appropriate follow-up activities to protect their health and well being from the harmful effects of lead. For more information please contact the Missouri State Public Health Laboratory at (573) 751-3334, or e-mail labweb1@health. **mo.gov**. (Minimum contribution: \$1, or \$2 if married filing combined)

Missouri Military Family Relief Fund - For more information, please contact: Missouri Military Family Relief Fund, 2302 Militia Drive, ATTN: JFMO-J1/SS, Jefferson City, MO 65201-1203. (Minimum contribution: \$1, or \$2 if married filing combined)

General Revenue Fund - Requests for information and contributions may be made at any time directly to General Revenue Fund, ATTN: Department of Revenue, P.O. Box

3022, Jefferson City, MO 65105-3022. (Minimum contribution: \$1, or \$2 if married filing combined)

DONATE Organ Donor Program Fund - Contributions support organ and tissue donation education and registry operation. For missou more information, please contact: Missouri Department of Health and Senior Services, Organ and Tissue Donor Program, P.O. Box 570, Jefferson City, MO 65102-0570, or call 888-497-4564. (Minimum contribution: \$2, or \$4 if married filing combined)

Additional Funds

If you choose to give to additional funds, enter the two-digit additional fund code in the spaces provided on Line 44. If you want to give to more than two additional funds, please submit a contribution directly to the fund. For additional information visit http://dor.mo.gov/personal/individual/. Donations received from the following funds are designated specifically for Missouri residents.

Funds	Codes
American Cancer Society Heartland Division, Inc., Fund	01
American Diabetes Association Gateway Area Fund	02
American Heart Association Fund	03
Amyotrophic Lateral Sclerosis (ALS - Lou Gehrig's Disease) Fund	05
Arthritis Foundation Fund	09
Foster Care and Adoptive Parents Recruitment and Retention Func	14
March of Dimes Fund	08
Missouri National Guard Foundation Fund	19
Muscular Dystrophy Association Fund	07
National Multiple Sclerosis Society Fund	10
Pediatric Cancer Research Trust Fund	18



American Cancer Society Heartland Division, Inc., Fund

(01) - For more information anytime, call toll free 1-800-ACS-2345 or visit www.cancer.org. Donations can be sent directly to the American Cancer Society at 1100 Pennsylvania

Avenue, Kansas City, MO 64105. (Minimum irrevocable contribution: \$1, not to exceed \$200)



American Diabetes Association Gateway Area American Diabetes Association Gateway Area Association Fund (02) – Requests for information may be made Gure - Care - Commitment" by calling (314) 822-5490 or contacting Gateway Area Diabetes Association Fund, 15455 Conway Road, Suite 360,

Chesterfield, MO 63017. (Minimum irrevocable contribution: \$1, not to exceed \$200)

American Heart Association Fund (03) – For more

information, please contact: American Heart Association, 460 N. Lindbergh Blvd., St. Louis, MO 63141-7808, or call (314) 692-5600. (Minimum irrevocable contribution: \$1, not to exceed \$200)



ALS Lou Gehrig's Disease Fund (05) - Call 1-888-873-8539 for patient services in Eastern Missouri and 1-800-878-2062 for patient services in Western Missouri. (Minimum irrevocable contribution: \$1, not to exceed \$200)

Arthritis Foundation Fund (09) - Call (314) 991-9333 or visit www.arthritis.org. Contributions can be made at any time directly to the Arthritis

Foundation, 9433 Olive Blvd., Suite 100, St. Louis, MO 63132. (Minimum irrevocable contribution: \$1, not to exceed \$200)

Foster Care and Adoptive Parents Recruitment and Retention Fund (14) – For more information please contact: Missouri Children's Division, P.O. Box 88, Jefferson City, MO 65103-0088 or call (573)522-8024. (Minimum contribution: \$1, or \$2 if married filing combined)

March of Dimes Fund (08) - Send requests for March of Dimes run (00) – och cells information and contributions directly to the March of Dimes Fund, 11829 Dorsett Road, Maryland Heights, MO 63043. (Minimum irrevocable contribution: \$1, not to exceed \$200)

Missouri National Guard Foundation Fund (19) -MONGF The foundation assists Missouri National Guard Members and all veterans and their families by providing services that enable them to improve their financial, physical, mental and social well-being. The Foundation is a 501(c)(3) tax exempt, charitable organization. For more information call (573) 632-4240, or visit our website at www.mongf.org. Donations can be made directly on the website, or mailed to Missouri National Guard Foundation, 2302 Militia Drive, Jefferson City, Missouri 65101. (Minimum contribution: \$1, or \$2 if married filing combined)

Muscular Dystrophy Association Fund (07) – Requests for information and contributions may be made at any time directly to: Muscular Dystrophy Association, 222 South Riverside Plaza, Suite 1500, Chicago, IL 60606; (312) 260-5900. (Minimum irrevocable contribution: \$1, not to exceed \$200)

National Multiple Sclerosis Society Fund (10) – Visit <u>www.nationalmssociety.org</u>, call 1-800-FIGHTMS, or contact National Multiple Sclerosis

Society Fund, 12125 Woodcrest Executive Drive, Suite 320, St. Louis, MO 63141. (Minimum irrevocable contribution: \$1, not to exceed \$200)

CureSearch Pediatric Cancer Research Trust Fund (18) -CureSearch for Children's Cancer raises funds to Children's Cancer support children's cancer research. For more information, visit www.curesearch.org or call (800) 458-6223. (Minimum contribution: \$1, or \$2 if married filing combined)

Line 45 - Missouri 529 Education **Savings Plan Deposit**

You can deposit all or a portion of your refund into a Missouri 529 Education Savings Plan (MOST) account. To make this choice, there must be an open account and the total deposit must be a minimum of \$25. Please complete and attach Form 5632. For more information, see Missouri's 529 Education Savings Plan Direct Deposit Form (Form 5632) at http://dor.mo.gov/forms.

Line 46 - Refund

Subtract Lines 43, 44, and 45 from Line 42 and enter on Line 46. If your refund is \$100,000 or more, please consider filing electronically and receiving your refund by direct deposit to your bank account. For security purposes, all refunds over this amount must be electronically deposited. If you do not file electronically with direct deposit, the Department will contact you for your banking information, which may delay your refund.

Note: If you have any other liability due the state of Missouri, such as child support payments, or a debt with the Internal Revenue Service, your income tax refund may be applied to that liability in accordance with Section 143.781, RSMo. Your property tax credit may be applied to any property tax credit or individual income tax liability pursuant to Section 143.782, RSMo. You will be notified if your refund is offset against any debt(s).

Line 48 - Underpayment of Estimated Tax Penalty

If the total payments and credits amount on Line 38 less Line 35 or Line 41 less Line 35 is less than 90 percent (66-2/3 percent for farmers) of the amount on Line 30, or if your estimated tax payments were not paid timely, you may owe a penalty. Complete the Underpayment of Estimated Tax by Individuals (Form MO-2210), see pages 37-41. If you owe a penalty, enter the penalty amount on Line 48.

If you have an overpayment on Line 42, the Department of Revenue will reduce your overpayment by the amount of the penalty.

Line 49 - Amount Due

Payments must be postmarked by April 15, 2019, to avoid interest and late payment charges. The Department of Revenue offers several payment options.

Check or money order: Attach a check or money order (U.S. funds only), payable to Missouri Department of Revenue. By submitting payment by check, you authorize the Department of Revenue to process the check electronically upon receipt.

Do not postdate. The Department of Revenue may electronically resubmit checks returned for insufficient or uncollected funds. If you mail your payment after your return is filed, attach your payment to the Form MO-1040V found on page 48.

Electronic Bank Draft (E-Check): By entering your bank routing number and checking account number, you can pay online at http://dor.mo.gov/personal/individual/ or by calling (888) 929-0513. There will be a convenience fee to use this service.

Credit Card: The Department accepts MasterCard, Discover. Visa, and American Express. To pay online visit our website or call (888) 929-0513. A convenience fee of 2.0% + \$0.25 will be charged for each credit or debit card transaction.

Note: The convenience fees for credit card transactions are paid to the third party vendor, **not** to the Missouri Department of Revenue. By accessing this payment system, the user will be leaving Missouri's website and connecting to the website of the third party vendor, which is a secure and confidential website.

Sign Return

You **must sign** Form MO-1040. **Both** spouses **must sign** a combined return. If you use a paid preparer, the preparer must also sign the return. If you wish to authorize the Director of Revenue to release information regarding your tax account to your preparer or any member of your preparer's firm, indicate by selecting the "yes" box below the signature line.

Information to Complete Form MO-A, Part 1

Missouri Modifications to Federal Adjusted Gross Income

Form MO-A, Part 1, computes Missouri modifications to federal adjusted gross income. Modifications on Lines 1 through 6 **include income** that is exempt from federal tax, but taxable for state tax purposes. Modifications on Lines 8 through 16 **exclude income** that is exempt from state tax, but taxable for federal tax purposes. If after reviewing the instructions for Part 1, you have no modifications, enter on Form MO-1040, Lines 3 and 5, the same amount(s) entered on Form MO-1040, Line 1.

Line 1 - Interest on State and Local Obligations

If you received income from an obligation of a state or political subdivision **other than Missouri**, enter the amount of that income, reduced by the related expenses incurred (management fees, trustee fees, interest, etc.) if the expenses are more than \$500.

Line 2 - Partnership, Fiduciary, S Corporation, Other

Enter positive adjustments (additions) reported from partnerships, fiduciaries, S corporations, or other sources. The partnership, fiduciary, or S corporation must notify you of the amount of any such adjustment (addition) to which you are entitled. Select the boxes applicable on Line 2 and attach a copy of the notification received.

Net Operating Loss - *Carryback/Carryforward*: In the year of your net operating loss (NOL), enter on Form MO-A, Part 1, Line 2 the amount of your eligible NOL to be carried back or carried forward from the loss year. Enter the sum of the current year's NOL (as a positive number), plus any unused NOL from prior years. If your NOL carries forward from the carryback year, enter the unused portion of your NOL as computed on Federal Form 1045, Schedule B, Line 10. Please attach Federal Form 1045, Schedules A and B, or the calculation of your NOL carryback/carryforward. **Amended returns only:** If your federal adjusted gross income includes an NOL (other than a farming loss) of more than two years, enter the loss amount as a positive number.

Non-medical Withdrawal from Individual Medical Account (IMA): Any monies you withdraw from your Individual Medical Account (IMA) for non-medical purposes are taxable to Missouri. The interest earned on such monies is also taxable to Missouri. The amount subject to tax is reported on a statement provided by the administrator of the IMA.

Non-qualified Withdrawal from Family Development Account: The amount of annual deposits previously subtracted must be added to your federal adjusted gross income if the withdrawal from the account was not for a qualified use.

Line 3 - Nonqualified Distribution from a Qualified 529 Plan

Any distribution made by the Missouri Savings for Tuition Program (MOST), the 529 plan administered by the Missouri Education Deposit Program, or any other qualified 529 plan, not used for qualified education expenses, must be added to federal adjusted gross income of the taxpayer who made contributions to the plan. The amount of the distribution that must be added includes contributions previously exempt from state tax and earnings generated from the program (if the earnings are not already included in federal adjusted gross income). If the taxpayer who made the contribution is deceased, the beneficiary of the savings program must **add** the nonqualified taxable distribution to federal adjusted gross income on the Missouri income tax return.

Line 4 - Food Pantry Contributions Included on Schedule A

If you are claiming the Food Pantry Tax Credit (Form MO-FPT) and you included your donations as an itemized deduction on your Federal Schedule A, enter the amount of your donations, as noted on Form MO-FPT.

Line 5 - Nonresident Property Tax

If you are a nonresident or part-year resident and you reported property taxes paid to another state or political subdivision on Line 5b and /or 5c of your Federal Schedule A, you must report an income modification on Line 5 of Form MO-A, unless that state or political subdivision allows a subtraction to income for Missouri property taxes. Visit **http://dor.mo.gov/faq/personal/nonresident.php** for a list of states that allow a subtraction for Missouri property taxes. If your state and local taxes from Federal Schedule A, Line 5d exceeds \$10,000 (or \$5,000 for married filing separate filers), use the following calculation to determine your income modification that must be added to federal adjusted gross income.

Nonresident Property Tax	Х	\$5,000 or		Income
Total State and Local Tax		x \$10,000	=	Modification

Line 6 - Nonqualified Distribution from a Qualified Achieving a Better Life Experience Program (ABLE)

Any distribution made by the ABLE program administered by the Missouri Achieving a Better Life Experience board, not used for qualified disability expenses or not held for the minimum length of time established by the board must be added to the federal adjusted gross income of the taxpayer who made the contributions to the plan. The amount of the distribution that must be added includes contributions previously exempt from state tax and earnings generated from the program (if the earnings are not already included in federal adjusted gross income). If the taxpayer who made the contribution is deceased, the beneficiary must **add** the nonqualified distribution to federal adjusted gross income on the Missouri income tax return.

Line 7 - Total Additions

Add Lines 1 through 6. Enter the totals on Form MO-A, Part 1, Line 7 and on Form MO-1040, Line 2.

Line 8 - Interest on Exempt Federal Obligations

Interest from **direct obligations** of the U.S. Government, such as U.S. savings bonds, U.S. treasury bills, bonds, and notes is exempt from state taxation under the laws of the United States. **Attach a detailed list or all Federal Forms 1099**. Taxpayers who claim exclusion for interest from direct U.S. obligations must identify the specific securities owned, e.g., "U.S. savings bond". A general description such as "interest on U.S. obligation" or "U.S. Government securities" **is not acceptable**. (See Regulation 12 CSR 10-2.150 for the taxability of various U.S. Government related obligations.) **Failure to identify the specific security will result in the disallowance of the deduction.** A federally taxed distribution received from a mutual fund investing exclusively in direct U.S. Government obligations is exempt. If

exclusively in direct U.S. Government obligations is exempt. If the mutual fund invests in both exempt (direct) and non-exempt (indirect) federal obligations, the deduction allowed will be the distribution received from the mutual fund attributable to the interest on the direct U.S. Government obligations, as determined by the mutual fund. **Attach a copy of the year-end statement** received from the mutual fund showing either the amount of money received or the percentage of funds received from direct U.S. Government obligations, or a summary statement received from the mutual fund which clearly identifies the exempt and non-exempt portions of the U.S. Government obligation interest. The statement does not need to list each obligation separately. **Failure to attach the requested document will result in the disallowance of the deduction.**

Reduce the amount claimed by related expenses, if expenses were over \$500. To arrive at the amount of related expenses, you may use actual expenses or a reasonable estimate. In general, you should use the same or similar method used to compute related expenses for federal income tax purposes, provided that the method reasonably reflects related expenses for Missouri-exempt income.

If you fail to compute reasonable related expenses, the Director of Revenue will make an adjustment based on the best information available. If sufficient information is not available or if your records do not provide sufficient information, the Director of Revenue will use the following formula to compute related expenses:

Exempt income	v	Expense		Reduction to
Total Income	Λ	ltems	=	Exempt Income

The principal expense item in this formula is interest expense; however, the Director of Revenue may include other expense items because of their direct relationship to the production of exempt income. You may propose an alternative method provided that it properly reflects the amount of related expenses.

Line 9 - State Income Tax Refund

Enter the amount of any state income tax refund included in your federal adjusted gross income on Form MO-1040, Line 1 (from Federal Form 1040, Line 10). Attach a copy of Federal Form 1040 (pages 1 and 2) and applicable schedules.

Line 10 - Partnership, Fiduciary, S Corporation, Railroad Retirement Benefits, Other

Enter subtractions, reported from partnerships, fiduciaries, and S corporations. The partnership, fiduciary, and S corporation must notify you of the amount of any such subtraction to which you are entitled. Select the boxes applicable on Line 10 and attach a copy of the notification received. Failure to attach a copy of the notification furnished to you will result in the disallowance of the subtraction. Railroad Retirement Benefits Administered by the Railroad Retirement sick pay, disability, and unemployment benefits,

included in federal adjusted gross income (Form MO-1040, Line 1), are exempt from state taxation. Enter any such benefits received on Line 10.

If you have other subtractions, indicate the source on Line 10. Other subtractions include:

 Military Income of Nonresident Military Personnel. Enter the amount of any military income received by nonresident military personnel stationed in Missouri. Nonresident active duty military servicemembers who are required to file a Missouri return may subtract the military income received from their federal adjusted gross income. Nonresident servicemembers' spouses who are in Missouri due to military orders, and have declared another state as their state of residence may subtract their income from their federal adjusted gross income. Attach a copy of the Form(s) W-2

reporting your military income.

Combat Pay Included in Federal Adjusted Gross Income Earned 2. by Military Personnel with a Missouri Home of Record. The IRS allows enlisted members, warrant officers and commissioned warrant officers to exclude their military pay received while serving in a combat zone, or while hospitalized as a result of injuries incurred while serving in a combat zone. The exclusion of combat pay received by a commissioned officer, other than a commissioned warrant officer, is limited to the highest rate of enlisted pay. Subtract all military income received while serving in a combat zone, which is included in Federal Adjusted Gross Income (FAGI) and is not otherwise excluded. In most cases combat pay is not included in Box 1, Wages, of Form W-2 and therefore is not included in FAGI. However if Box 1 includes combat pay, the portion consisting of combat pay may be taken as a subtraction for Missouri purposes.

Example 1: A resident of Missouri, is an enlisted member of the military. He enters a combat zone in July and is there through December. He earns \$12,000 January through June, and earns \$20,000 July through December. Box 1 of his Form W-2 should only indicate the \$12,000 he received prior to entering the combat zone. He is not entitled to a subtraction, as his combat pay is not included in his FAGI.

Example 2: A resident of Missouri, is a high-ranking commissioned officer. He enters a combat zone in July and is there through December. He earns \$50,000 January through June, and earns \$70,000 July through December. The IRS limits his exclusion to \$40,000, causing Box 1 of his Form W-2 to indicate \$80,000. He is entitled to a subtraction of \$30,000, which represents the portion of Box 1 of Form W-2 attributable to combat pay that is included in his FAGI.

- 3. *Build America Bonds and Recovery Zone Bonds Interest*. Enter any interest received from Build America or Recovery Zone Bonds that is included in your federal adjusted gross income. Attach a copy of your Form(s) 1099-INT or any other applicable documentation.
- 4. *Missouri Public-Private Transportation Act.* Enter any income received in connection with the Missouri Public-Private Transportation Act, that is included in your federal adjusted gross income.
- 5. Net Operating Loss. Any amount of net operating loss taken against federal taxable income but disallowed for Missouri income tax purposes after June 18, 2002, may be carried forward and taken against any income on the Missouri income tax return for a period of up to 20 years from the year of the initial loss. Attach Federal Form 1045, Schedule A and B, and the calculation of your net operating loss carryback/ carryforward.

- 6. Contributions into a Missouri Individual Medical Account (IMA). Contributions that were made by your employer into an Individual Medical Account (IMA) and used to pay your health care expenses are exempt from Missouri income tax. The interest income earned on the IMA account is also exempt from Missouri income tax. The IMA contribution is identified in Box 14 of your Form W-2, Wage and Tax Statement. Reduce the amount of contributions by the amount of medical and dental expenses deducted on Federal Form 1040, Schedule A, Line 4, but paid for by the IMA and included in Missouri itemized deductions.
- 7. *Accumulation Distribution.* If during the taxable year, you received a distribution as beneficiary of a trust that was made from accumulated earnings of prior years and you filed Federal Form 4970, the amount of the distribution may be excluded from Missouri income to the extent that it was reported in your federal adjusted gross income.
- 8. *Capital Gain Exclusion on Sale of Low Income Housing*. If during the taxable year, you sold a federally subsidized (HUD) low income housing project to a nonprofit or governmental organization, and at least 40 percent of the units are occupied by persons or families having incomes of 60 percent or less of the median income, you may exclude 25 percent of the capital gain from Missouri tax. However, the buyer of the property must agree to preserve or increase the low income occupancy of the project. To use this exclusion, enter 25 percent of the capital gain reported on your Federal Form 1040. **Attach a copy of your Federal Form 1040 (pages 1 and 2) and Federal Form 4797**.


- 9. *Family Development Account*. A family development account holder may subtract the amount of annual deposits made to the account (not to exceed \$2,000). Approved withdrawals from the family development account are also exempt from state tax. Interest earned by a family development account is exempt from state taxation and may be subtracted from an account holder's federal adjusted gross income. Any money withdrawn for an unapproved use is subject to tax. **Attach proper certification and a copy of your Form 1099.**
- 10. *Federally Taxable Missouri Exempt Obligations*. Income from any bond issued by the Missouri Higher Education Loan Authority (MOHELA), including interest or proceeds resulting from the sale of the bond, is exempt from Missouri tax. Enter the amount of such income included in federal adjusted gross income on Line 10.
- 11. *Condemnation of Property.* If you included in your Federal Adjusted Gross Income any gain arising from compulsory or involuntary conversion of property as a result of condemnation or the imminence thereof, you may exclude that gain from Missouri tax. **Attach a copy of your Federal Form 1040, Schedule D, and Federal Form 4797.**
- 12. Employee Stock Ownership Plan (ESOP) Capital Gain Deduction. Enter 50 percent of the net capital gain from the sale or exchange of employer securities of a Missouri corporation to a qualified Missouri employee stock ownership plan if, upon completion of the transaction, the qualified Missouri employee stock ownership plan owns at least 30 percent of all outstanding employer securities issued by the Missouri corporation. Attach Form(s) 1099 and Schedule K-1.

Box 1. Name			Box 2. B	eneficiary's Social Security Number
BETTY TAXPAYER			000-	00-0000
Box 3. Benefits Paid in 2018	Box 4. Benefits Rep	aid to SSA in 2	018	Box 5. Net Benefits Repaid for 2018 (Box 3 minus box 4)
*\$8,400.00	NONE			\$8,400.00
DESCRIPTION OF AN	OUNT IN BOX :	3	DI	ESCRIPTION OF AMOUNT IN BOX 4
Paid by check or direct deposit Medicare premiums deducted from y Total Additions Benefits for 2018	our benefit	\$7,800.00 \$600.00 \$8,400.00 \$8,400.00		NONE
			Box 6. V	'oluntary Federal Income Tax Withheld
			5500	ddress 'Y TAXPAYER TAXES LANE TOWN, MO 55555-5555
*Includes: \$12.00 Paid in 2	2018 for 2017			21aim Number (Use this number if you need to contact SS 0-0000

FORM SSA-1099 - SOCIAL SECURITY BENEFIT STATEMENT

	Form Missouri Department of Revenue 2018 Individual Income Tax Return - Long Form		
L	For Calendar Year January 1 - December 31, 2018		
Print	t in BLACK ink only and DO NOT STAPLE.		
	Amended Return (For use by S corporations or Partnerships)		
	al Year Beginning (MM/DD/YY) Fiscal Year Ending (MM/DD/YY)	Vendor Code	Department Use Only
Filing Status	Single Claimed as a Married Filing Marrie Dependent Combined Separa	ed Filing	Head of Qualifying Household Widow(er)
	Age 62 through 64 Age 65 or Older Blind urself Spouse Yourself Spouse	100% D	Spouse Yourself Spouse
Name	Social Security Number in 2018 Spouse's S	Social Security Nur	Deceased in 2018
-	Present Address (Include Apartment Number or Rural Route)		
Address	City, Town, or Post Office	State	ZIP Code
]

You may contribute to any one or all of the trust funds on Line 44. See pages 10-11 of the instructions for more trust fund information.



				Yourself (Y)		Spou	se (S)
	1.	Federal adjusted gross income from federal return (see worksheet on page 7 of the instructions)	1Y		00	15	. 00
me	2.	Total additions (from Form MO-A , Part 1, Line 7)	2Y		00	2S	00
	3.	Total income - Add Lines 1 and 2	3Y		00	3S	. 00
Income			4Y		00	4S	. 00
	4.	Total subtractions (from Form MO-A, Part 1, Line 18)	41			43	
	5.	Missouri adjusted gross income - Subtract Line 4 from Line 3	5Y		00	58	. 00
	6.	Total Missouri adjusted gross income - Add columns 5Y and 55	s	6		. 00	
	7.	Income percentages - Divide columns 5Y and 5S by total on	7Y		%	7S	%
		Line 6. (Must equal 100%)			_ , •		
	8	Pension, Social Security, Social Security Disability, and Military	/ even	notion (from Form		[]	
	0.	MO-A, Part 3, Section E)				8	. 00
	9	Tax from federal return - Do not enter federal income tax			—		
	0.	withheld (see instructions on page 7 and 8)		9	(00	
	10.	Other tax from federal return - Attach a copy of your			—		
		federal return (pages 1 and 2, and all applicable schedules)		10	[00	
	11.	Total tax from federal return - Add Lines 9 and 10		11	. (00	
	12.	Federal income tax deduction - Enter the amount from Line 11 individual filer or \$10,000 for combined filers (see instructions				12	. 00
nd Deductions		Missouri standard deduction or itemized deductions. • Single or Married Filing Separate - \$12,000 • Head of Household - \$18,000 • Married Filing Combined or Qualifying Widow(er) - \$24, If age 65 or older, blind, or claimed as a dependent, see pages 7	and 8			13	. 00
and		If itemizing, see Form MO-A, Part 2				13	
	14.	Long-term care insurance deduction				14	. 00
Exemptions	15.	Health care sharing ministry deduction				15	. 00
Ê	16.	Military income deduction				16	. 00
	17.	Bring jobs home deduction				17	. 00
	18.	Transportation facilities deduction				18	. 00
		A. Port Cargo Expansion B. International Trade Fa	cility	C Qualified Tra	nde Ar	ctivities	
	19.	Total deductions - Add Lines 8 and 12 through 18				19	. 00
	20	Subtotal - Subtract Line 19 from Line 6				20	. 00
		Multiply Line 20 by appropriate percentages (%) on					
	22	Lines 7Y and 7S Enterprise zone or rural empowerment zone income	21Y		00	21S	. 00
		modification	22Y		00	22S	. 00
							MO-1040 Page 2
		183220200	01				into Toto Faye 2

	23.	Taxable income - Subtract Line 22 from Line 21	23Y	235	. 00
Тах	24.	Tax (see tax chart on page 20 of the instructions)	24Y	24S	. 00
	25.	Resident credit - Attach Form MO-CR and other states' income tax return(s)	25Y .00	25S	. 00
	26.	Missouri income percentage - Enter 100% unless you are completing Form MO-NRI . Attach Form MO-NRI and a copy of your federal return if less than 100%	26Y %	26S	%
	27.	Balance - Subtract Line 25 from Line 24; OR multiply Line 24 by percentage on Line 26	27Y .00	275	. 00
	28.	Other taxes - Select box and attach federal form indicated.			
		Lump sum distribution (Form 4972)			
		Recapture of low income housing credit (Form 8611)	28Y	285	. 00
	29.	Subtotal - Add Lines 27 and 28	29Y	295	. 00
	30.	Total Tax - Add Lines 29Y and 29S		30	. 00
	31.	MISSOURI tax withheld - Attach Forms W-2 and 1099		31	. 00
	32.	2018 Missouri estimated tax payments - Include overpayment fro	om 2017 applied to 2018	32	. 00
nd Credits	33.	Missouri tax payments for nonresident partners or S corporatio MO-2NR and MO-NRP	33	. 00	
ents al	34.	Missouri tax payments for nonresident entertainers - Attach Fo	34	. 00	
Paym	35.	Amount paid with Missouri extension of time to file (Form MO-	<u>60</u>)	35	. 00
	36.				. 00
	37.	Property tax credit - Attach Form MO-PTS		37	. 00
	38.	Total payments and credits - Add Lines 31 through 37		38	. 00

	Sk	kip Lines 39 through 41 if you are not filing an amended return.	
	39.	Amount paid on original return	. 00
	40.	Overpayment as shown (or adjusted) on original return	. 00
		Indicate Reason for Amending Enter date of IRS report (MM/DD/YY)	
Amended Return		A. Federal audit Enter year of loss (YY)	
Amend		B. Net operating loss carryback Enter year of credit (YY)	
		C. Investment tax credit carryback Enter date of federal amended return, if filed. (MM/DD/YY)	
		D. Correction other than A, B, or C	
	41.	Amended return total payments and credits - Add Line 39 to Line 38 or subtract Line 40 from Line 38	. 00
	42.	If Line 38, or if amended return, Line 41, is larger than Line 30, enter the difference. Amount of OVERPAYMENT	. 00
	43.	Amount of Line 42 to be applied to your 2019 estimated tax	. 00
	44.	Enter the amount of your donation in the trust fund boxes below. See instructions for additional trust fund codes.	
		Children's .00 Veterans .00 Elderly Home 44a. Trust Fund .00 44b. Trust Fund .00 44c. Trust Fund	
		Missouri National Guard 44d. Trust Fund . 00 Workers' 44e. Memorial Fund . 00 44f. Testing Fund . 00	
Refund		Missouri Military Family 44g. Relief Fund .00 44h. Revenue Fund .00 44i. Organ Donor Program Fund .00	
Å		Additional Fund Additional Fund Amount Additional Fund Amount Additional Fund Amount Additional Fund Additional Fund Additional Fund Additional Fund Additional Fund Additional Fund Additional Fund Additional Fund Additional Fund Additional Fund Additional Fund Additional Fund Additional Fund Additional Addi	
		Total Donation - Add amounts from Boxes 44a through 44k and enter here	. 00
	45.	Amount of Line 42 to be deposited into a Missouri 529 Education Savings Plan (MOST) account. Enter amount from Line E of Form 5632	. 00
	46.	REFUND - Subtract Lines 43, 44, and 45 from Line 42 and enter here	. 00
		Decerved	

Reserved



Mai	il To:	Balance Due: Missouri Department of Revenue P.O. Box 329 Jefferson City, MO 65105-0329	Refund or No Amount Due: Missouri Department of Revenue P.O. Box 500 Jefferson City, MO 65105-0500	Phone (Balanc Phone (Refund Fax: (573) 522 E-mail: income	d or No Amou -1721	751-7200 Int Due): (573) 751	ed 12-2018) -3505
	A	🗌 FA 🗌 E10	DE F				
			Department Use Only				
		thorize the Director of Revenue or del ny member of the preparer's firm				🗌 Yes 🗌	No
	Гер	arer 5 Auuress					
	Bross	arer's Address			State	ZIP Code	
	Prep	arer's FEIN, SSN, or PTIN			Preparer's Te	elephone	
	Prep	arer's Signature			Date (MM/DE	D/YY)]
Sig							
Signature	E-ma	ail Address			Daytime Tele	phone	
			uor olym				
	Spor	use's Signature (If filing combined, BOTH m	ust sian)		Date (MM/DD		
	Signa	ature]	Date (MM/DE	D/YY)	
	base impo	Department of Revenue with my signatured on all information of which he or shosed on any individual who files a suthorized aliens as defined under feder s.	ne has knowledge. As provided i frivolous return. I also declare	n Chapter 143, RS under penalties of	<mark>Mo</mark> , a penal f perjury tha	Ity of up to \$500 at I employ no il	shall be legal or
	of my	er penalties of perjury, I declare that I ha y knowledge and belief it is true, correct,	and complete. By signing or enteri	ng my name in the "	Signature" fie	ld(s) below, I am p	providing
	1	AMOUNT DUE - Add Lines 47 and 48 f you pay by check, you authorize the electronically. Any returned check may	Department of Revenue to proce		49		. 00
Amou		Select this box if you are a farm	ner exempt from the underpayme	ent of estimated tax	penalty.		
Amount Due	48. l	Jnderpayment of estimated tax penal	ty - Attach Form MO-2210. Enter	r penalty amount he	ere 48		. 00
		f Line 30 is larger than Line 38 or Line Amount of UNDERPAYMENT (see th			47		
	47 1	f Line 20 is larger than Line 29 or Line	11 optor the difference				

MO-1040 Page 5

18322050001

2018 Tax Chart

To identify your tax, use your Missouri taxable income from Form MO-1040, Line 23Y and 23S and the tax chart in Section A below. A separate tax must be computed for you and your spouse.

Calculate your Missouri tax using the online tax calculator at <u>http://dor.mo.gov/personal/individual</u> or by using the worksheet in Section B below. Round to the nearest whole dollar and enter on Form MO-1040, Line 24Y and 24S.

	Tax Ra	te Chart							
Section A	If the Missouri taxable income is: \$0 to \$102.		plus plus plus 9 plu 9 plu 6 plu 7 plu	2% of excess of 2½% of excess 3% of excess 3½% of excess s 4% of excess s 4½% of excess s 5% of excess s 5½% of excess s 5½% of excess	able i over \$ over \$ over \$ over \$ over over over over over	1,02 \$2, 3,08 \$4, \$5,1 \$5,1 \$5,1 \$7,1 \$7,1	28 056 34 113 41 3,169 97 3,225		
	Tax Calculati	on Works	hee	et					
		Yourself		Spouse		E>	ample A	Ex	ample B
	1. Missouri taxable income (Form MO-1040, Line 23Y and 23S)				_	\$	3,090	\$	12,000
В	2. Enter the minimum taxable income for your tax bracket (see Section A above). If below \$1,028 enter \$0 \$					\$_	3,084		\$9,253
tior	3. Difference - Subtract Line 2 from Line 1 = \$				_ =	\$	6	\$	2,747
Section	4. Enter the percent for your tax bracket (see Section A above)X		%		_% X	_	3%		5.9%
	5. Multiply Line 3 by the percent on Line 4 = \$				_ =	\$.18	\$	162.07
	 Enter the tax from your tax bracket - before applying the percent (see Section A above) + \$ 		_ ·		_ +	\$_	62	\$	324
	7. Total Missouri Tax - Add Line 5 and 6. Enter here and on Form MO-1040, Line 24Y and 24S = \$				_ =	\$	62	\$	486
	a Control number 22222		7				(\$62.18 unded to the arest dollar)	rou	(\$486.07 Inded to the arest dollar)

 a Control number
 2222
 OMB No. 1545-0008

 b Employer identification number (EIN)
 1 Wages, tips, other compensation
 2 Federal income tax withheid

 a Employer's name, address, and ZIP code
 3 Social security wages
 4 Social security tax withheid

 b Employer's name, address, and ZIP code
 3 Social security tax
 6 Medicare tax withheid

 d Employer's name, address, and ZIP code
 9 Advance EIC payment
 10 Dependent care benefits

 d Employee's first name and initial
 Last name
 Suff.
 11 Nonqualified plans
 12a

 11 State
 Suff.
 11 Nonqualified plans
 12a
 12a
 12a
 12a

 12 Employee's first name and initial
 Last name
 Suff.
 11 Nonqualified plans
 12a
 <

Diagram 1: Form W-2



5	Form MO-A
l	

Missouri Department of Revenue 2018 Individual Income Tax Adjustments

Department Use Only (MM/DD/YY)

Attach to Form MO-1040. Attach your federal return. See information beginning on page 12 to assist you in completing this form.

	Soc	cial Security Number	Spouse's Social Security Number	
Je	Firs	st Name M.I. Last Name		Suffix
Name				
~				
	Spo	buse's First Name M.I. Spouse's Last Name	me	Suffix
	٨٩	lditions		
	Au	anons	Yourself (Y)	Spouse (S)
	1.	Interest on state and local obligations other than Missouri source	1Y .00	1S . 00
	2.	Partnership Fiduciary S Corporation		
		Net Operating Loss (Carryback/Carryforward)		
ne		Other (description)	2Y .00	2S . 00
COL	3.	Nonqualified distribution received from a qualified 529 plan	3Y	3S .00
ss Ir		(education savings program) not used for qualified expenses	.00	
Gro	4.	Food Pantry contributions included on Federal Schedule A	4Y . 00	4S . 00
sted			5Y 00	5S 00
sn(p	5. 6.	Nonresident Property Tax Nonqualified distribution received from a qualified Achieving a Better	5Y .00	5S .00
al A	0.	Life Experience Program (ABLE) not used for qualified expenses	6Y .00	6S . 00
eder	7.	Total Additions - Add Lines 1 through 6. Enter here and on Form		
10 10		MO-1040, Line 2	7Y . 00	78
issouri Modifications to Federal Adjusted Gross Income	Su	btractions		
cati	8.	Interest from exempt federal obligations included in federal adjusted		
odifi		gross income - Attach a detailed list or all Federal Form(s) 1099 \ldots	8Y .00	8S . 00
ž	0	An estate in a second for a line body of in factorial adjusted succession and	9Y 00	9S .00
sou	9.	Any state income tax refund included in federal adjusted gross income.		
- Mis	10.	Partnership Fiduciary S Corporation	Railroad Retirement Bene	ïts
Part 1 -				
Pa		Military (nonresident) Combat Pay Build A	merica and Recovery Zone Bond In	terest
		MO Public-Private Transportation Act Net Operating L	LOSS	
		Other (description)	10Y	10S
	11.	Exempt contributions made to a qualified 529 plan (education savings program)	11Y .00	11S . 00
	12.	Qualified Health Insurance Premiums - Attach the Qualified Health		
		Insurance Premiums Worksheet (Form 5695) and supporting	101	100
		documentation	12Y	128
		183400100	001	

For Privacy Notice, see instructions.

	13.	Missouri depreciation adjustment (Section 143.121, RSMo)					
		Sold or disposed property previously taken as addition modification	13Y	. 00	13S		00
Continued	14.		14Y	00	14S		00
	15.	Expense (Form MO-HEA) Exempt contributions made to a qualified Achieving a Better Life					
1 Co		Experience Program (ABLE)	15Y	. 00	15S		00
Part 1	16.	Agriculture Disaster Relief	16Y	. 00	16S		00
	17.	Business Income Deduction – see worksheet on page 42	17Y	. 00	17S		00
	18.	Total Subtractions - Add Lines 8 through 17. Enter here and on	18Y	00	18S		00
_		Form MO-1040, Line 4		•			
	Co	mplete this section only if you itemize deductions on your federal return. A	ttach your Federal Form 1040	(pages	1 and 2) and Federal Sch	edule	e A.
	1.	Total federal itemized deductions from Federal Form 1040, Line 8			. 1		00
	2.	2018 Social security tax - (Yourself)			. 2	\Box .	00
	0						00
tions	3.	2018 Social security tax - (Spouse)					
educ	4.	2018 Railroad retirement tax - Tier I and Tier II (Yourself)			4	<u> </u>	00
Missouri Itemized Deductions	5.	2018 Railroad retirement tax - Tier I and Tier II (Spouse)	5		00		
ltemi	6.	2018 Medicare tax - Yourself and Spouse (see instructions on page 43	6		00		
souri	7.	2018 Self-employment tax (see instructions on page 43)	7		00		
- Mis	,.						
Part 2 -	8. 9.	Total - Add Lines 1 through 7 State and local income taxes from Federal Schedule A, Line 5 or see			0		00
₽.		the worksheet below	9	. 00			
	10.	Earnings taxes included in Line 9	10	. 00			
	11	Net state income taxes - Subtract Line 10 from Line 9 or enter Line 7 fr	om worksheet below		11		00
					12		
_	12.	Missouri Itemized Deductions - Subtract Line 11 from Line 8. Enter here	e and on Form MO-1040, Lin	e 13			00
e 11		mplete this worksheet only if your total state and local taxe ederal Schedule A, Line 5d) exceeds \$10,000 (or \$5,000 for n	-		nized deductions		
s, Lin	-			-			
Тахе	1.	Enter the sum of your state and local taxes on Federal Form 10	040, Schedule A, Line 5d		1		00
ome	2.	State and local income taxes from Federal Form 1040, Schedul	le A, Line 5a		2	[o	00
te Inc	3.	Earnings taxes included on Federal Form 1040, Schedule A, Li	3	<u>c</u>	00		
et Sta	4.	Subtract Line 3 from Line 2	4].[00		
et - Ne	5.	Divide Line 4 by Line 1			5	٦	%
kshee						_ 7	
Part 2 Worksheet - Net State Income Taxes, Line	6.	Enter \$10,000 (\$5,000 if married filing separately).			6		00
Part 2	7.	Multiply Line 6 by percentage on Line 5. Enter here and on Miss			_	ר	
		Line 11, above			7		00



Part 3 - Pension and Social Security/Social Security Disability/Military Exemption

	Ρι	blic Pension Calculation - Pensions received from any federal, state, or local government.	
	1.	Missouri adjusted gross income from Form MO-1040, Line 6	0
	2.	Taxable social security benefits from Federal Form 1040, Line 5b 0	0
	3.	Subtract Line 2 from Line 1	0
	4.	Select the appropriate filing status and enter amount on Line 4. Married Filing Combined (joint federal) - \$100,000 Single, Head of Household, Married Filing Separate, and Qualifying Widow(er) - \$85,000	0
A I	5.	Subtract Line 4 from Line 3 and enter on Line 5. If Line 4 is greater than Line 3, enter \$0	0
Section	6.	Taxable pension for each spouse from public sources from Federal 6Y 6S 00 Form 1040, Line 4b 6Y 6S 00	0
	7.	Amount from Line 6 or \$37,720 (maximum social security benefit), whichever is less	0
	8.	If you received taxable social security, complete Form MO-A, Lines 1 through 8 of Section C, and enter the amount(s) from Line(s) 6Y and 6S. See instructions if Line 3 of Section C is more than \$0. 8Y	
	9.	Subtract Line 8 from Line 7. If Line 8 is greater than Line 7, enter \$0.	<u>0</u>
	10.	Add amounts on Lines 9Y and 9S	0
	11.	Total public pension, subtract Line 5 from Line 10. If Line 5 is greater than Line 10, enter \$0	0
	Pr	vate Pension Calculation - Annuities, pensions, IRAs, and 401(k) plans funded by a private source.	
	1.	Missouri adjusted gross income from Form MO-1040, Line 6	0
	2.	Taxable social security benefits from Federal Form 1040, Line 5b 2	0
	3.	Subtract Line 2 from Line 1	0
Section B	4.	Select the appropriate filing status and enter the amount on Line 4. • Married Filing Combined (joint federal) - \$32,000 • Single, Head of Household and Qualifying Widow(er) - \$25,000 • Married Filing Separate - \$16,000	0
	5.	Subtract Line 4 from Line 3. If Line 4 is greater than Line 3, enter \$0	0
	6.	Taxable pension for each spouse from private sources from 6Y 6S 00 Federal Form 1040, Line 4b 6S 00	0
	7.	Amounts from Line 6Y and 6S or \$6,000, whichever is less	0
	8.	Add Lines 7Y and 7S	0
	9.	Total private pension, subtract Line 5 from Line 8. If Line 5 is greater than Line 8, enter \$0	0

		cember 31 and have selected the 62 and older box on page 1 of Form MO-10	· ·			0,
	1.	Missouri adjusted gross income from Form MO-1040, Line 6			1	. 00
	2.	 Select the appropriate filing status and enter the amount on Line 2. Married Filing Combined (joint federal) - \$100,000 Single, Head of Household, Married Filing Separate, and Qualifying W 	idow(er) - \$85,000		2	. 00
u C	3.	Subtract Line 2 from Line 1 and enter on Line 3. If Line 2 is greater than Li	ne 1, enter \$0		3	. 00
Section C	4.		Y .	00	4S	. 00
	5.	Taxable social security disability benefits for each spouse from 5 Federal Form 1040, Line 5b 5	Y .	00	5S	. 00
	6.	Amount from Line(s) 4Y or 5Y, and 4S or 5S.	Y .	00	6S	. 00
	7.	Add Lines 6Y and 6S			7	. 00
	8.	Total social security/social security disability, subtract Line 3 from Line 7. Is enter \$0	5		8	. 00
	Mi	ilitary Pension Calculation				
	1.	Military retirement benefits included on Federal Form 1040, Line 4b			1	. 00
Section D	2.	Taxable public pension from Federal Form 1040, Line 4b			2	. 00
Sect	3.	Divide Line 1 by Line 2 (Round to whole number)			3	%
	4.	Multiply Line 3 by Line 11 of Section A. If you are not claiming a public per	nsion exemption, enter \$0		4	. 00
	5.	Total military pension, subtract Line 4 from Line 1			5	. 00
tion E	Тс	otal Pension and Social Security/Social Security Disabilit	y/Military Exemption			

- ---

Add Line 11 (Section A), Line 9 (Section B), Line 8 (Section C), and Line 5 (Section D) from Form MO-A.	
Enter total amount here and on Form MO-1040, Line 8	 00

Attach to Form MO-1040. Attach your federal return. See information beginning on page 12 to assist you in completing this form.





Missouri Department of Revenue 2018 Credit for Income Taxes Paid To Other States or Political Subdivisions

Complete this form if you or your spouse have income from another state or political subdivision. If you had multiple credits, complete a separate form for each state or political subdivision.

Attach Form MO-CR and all income tax returns for each state or political subdivision to Form MO-1040.

Name			Social Security Number					
			_	-				
Spoι	se's Name		Spouse's Social Securi	ty Number				
			-	-				
			Yourself (Y)		Spouse (S)			
1.	Claimant's total adjusted gross income (Form MO-1040, Line 5Y and Line 5S)	1Y		00 1S		. 00		
2.	Claimant's Missouri income tax (Form MO-1040, Line 24Y and 24S). Use the two letter abbreviation for the state or name of	2Y		00 2S		. 00		
	political subdivision. See the table on back for the two letter abbreviation, or enter the name of the political subdivision below.		State of:		State of:			
3.	Wages and commissions	3Y		35		. 00		
4.	Other income (Describe nature)	4Y	. (00 4S		. 00		
5.	Total - Add Lines 3 and 4	5Y		00 5S		. 00		
6.	Less, related adjustments (Federal Form 1040, Line 36)	6Y		00 6S		. 00		
7.	Net amounts - Subtract Line 6 from Line 5	7Y		00 7S		. 00		
8.	Percentage of your income taxed - Divide Line 7 by Line 1	8Y	9	6 8S		%		
9.	Maximum credit - Multiply Line 2 by percentage on Line 8	9Y		00 9S		. 00		
10.	Income tax you paid to another state or political subdivision. This is not income tax withheld. The income tax is reduced by all credits, except withholding and estimated tax	10Y		00 10S		. 00		
11.	Credit - Enter the smaller amount of Line 9 or Line 10 here and on Form MO-1040, Line 25Y or Line 25S. If you have multiple credits, add the amounts on Line 11 from each Form MO-CR	11Y] [00 11S		. 00		
	before entering on Form MO-1040					[00		

18313010001

For Privacy Notice, see Instructions.

Complete this form if you are a Missouri resident, resident estate, or resident trust with income from another state(s). A part-year resident may elect to use this form to determine his or her tax as if he or she were a resident for the entire taxable year. If you pay tax to more than one state, you must complete a separate Form MO-CR for each state. Before you begin:

- Complete your Missouri return, Form MO-1040 (Lines 1 through 24).
- Complete the other state's return(s) to determine the amount of income tax you paid to the other state(s).

Line 1 - Enter the amount from Form MO-1040, Line 5Y and 5S.

- Line 2 Enter the amount from Form MO-1040, Line 24Y and 24S.
- Lines 3 and 4 Enter the total amount of wages, commissions, and other income you or your spouse received from the other state(s), as reported on the other state(s) return.

Line 5 - Add Lines 3 and 4; enter the total on Line 5.

Line 6 - Enter any federal adjustments from: • Federal Form 1040, Line 36

Line 7 - Subtract Line 6 from Line 5. Enter the difference on Line 7.

Line 8 - Divide Line 7 by Line 1. If greater than 100 percent, enter 100 percent. Round in whole percent, such as 91 percent instead of 90.5 percent. If percentage is less than 0.5 percent, use exact percentage. Enter percentage on Line 8.

Line 9 - Multiply Line 2 by percentage on Line 8. Enter amount on Line 9.

- Line 10 Enter your income tax liability as reported on the other state(s) income tax return. This is not income tax withheld. The income tax entered must be reduced by all credits, except withholding and estimated tax. If both you and your spouse paid income tax to the other state(s), each must claim his or her own portion of the tax liability.
- Line 11 Enter the smaller amount from Form MO-CR, Line 9 or Line 10. This is your Missouri resident credit. Enter the amount on Form MO-1040, Line 25Y and 25S. (If you have multiple credits, add the amounts on Line 11 from each MO-CR). Your total credit cannot exceed the tax paid or the percent of tax due to Missouri on that part of your income.

Two Letter Abbreviations for States

- AL Alabama GA - Georgia
- AK Alaska HI - Hawaii
- AZ Arizona
- AR Arkansas
- CA California
- CO Colorado
- CT Connecticut
- DC District of Columbia KY Kentucky DE - Delaware LA - Louisiana
- FL Florida ME - Maine

IA - Iowa

- MD Maryland MA - Massachusetts

 - MI Michigan
 - MN Minnesota
 - MS Mississippi
 - MT Montana
 - NE Nebraska
 - NV Nevada
 - NH New Hampshire
 - NJ New Jersey

- NM New Mexico
- NY New York
- NC North Carolina
- ND North Dakota
- OH Ohio
- OK Oklahoma
- OR Oregon
- PA Pennsylvania
- RI Rhode Island
- SC South Carolina

- SD South Dakota
- TN Tennessee
- TX Texas
- UT Utah
- VT Vermont
- VA Virginia
- WA Washington
- WV West Virginia
- WI Wisconsin
- WY Wyoming

- IN Indiana KS - Kansas
- ID Idaho IL - Illinois



I	Resident/Nonresident Status - Select your status in the appropriate box below.						
	Social Security Number	Spouse's Social Security Number					
	Name	Spouse's Name					
	Address	Address					
	City, State, ZIP Code	City, State, ZIP Code					
	1. Nonresident of Missouri State of residence during 2018	1. Nonresident of Missouri State of residence during 2018					
	2. Part-Year Missouri Resident	2. Part-Year Missouri Resident					
	Indicate the dates you were a Missouri Resident in 2018.	Indicate the dates you were a Missouri Resident in 2018.					
Part A	 A. Date From: Date To: B. Indicate the other state of residence and dates you resided there 	 A. Date From: Date To: B. Indicate the other state of residence and dates you resided there 					
	Date From: Date To:	Date From: Date To:					
	Based on the Military Spouse's Residency Relief Act, if you are the spouse of a military servicemember residing outside of Missouri solely because your spouse is there on military orders, and Missouri is your state of residence, any income you earn is taxable to Missouri. Do not complete Form MO-NRI. You must report 100% on Line 26 of Form MO-1040.						
	3. Military/Nonresident Tax Status - Indicate your tax status below and complete Part C - Missouri Income Percentage.	3. Military/Nonresident Tax Status - Indicate your tax status below and complete Part C - Missouri Income Percentage.					
	Missouri Home of Record I did not at any time during the 2018 tax year maintain a permanent place of abode in Missouri, nor did I spend more than 30 days in Missouri during the year. I did maintain a permanent place of abode in the state of	Missouri Home of Record I did not at any time during the 2018 tax year maintain a permanent place of abode in Missouri, nor did I spend more than 30 days in Missouri during the year. I did maintain a permanent place of abode in the state of					
	Non-Missouri Home of Record I resided in Missouri during 2018 solely because my spouse or I was stationed at on military orders. My home of record is in the state of	Non-Missouri Home of Record I resided in Missouri during 2018 solely because my spouse or I was stationed at on military orders. My home of record is in the state of					

18314010001

For Privacy Notice, see Instructions.

	Nor	ksheet for Missouri Source Income		_				
			Federal Form		Yourself or	Spouse	e (On A	
		Adjusted Gross	1040,		One Income Filer	Combine	d Return)	
		Income Computations	Line No.	1	Missouri Sources	Missouri	Sources	
	Α.	Wages, salaries, tips, etc.	1	A	. 00	A		00
	В.	Taxable interest income	2b	В	. 00	В		00
	C.	Dividend income	3b	С	. 00	С		00
	D.	State and local income tax refunds (from schedule 1)	10	D	. 00	D		00
	Ε.	Alimony received (from schedule 1)	11	E	. 00	E		00
	F.	Business income or (loss) (from schedule 1)	12	F	. 00	F		00
	G.	Capital gain or (loss) (from schedule 1)	13	G	. 00	G		00
	Η.	Other gains or (losses) (from schedule 1)	14	H	. 00	H		00
n	I.	Taxable IRA distributions	4b		. 00		·	00
Рап	J.	Taxable pensions and annuities	4b	J	. 00	J		00
ĩ	K.	Rents, royalties, partnerships, S corporations, etc. (from schedule 1)	17	K	. 00	K	·	00
	L.	Farm income or (loss) (from schedule 1)	18		. 00	L	·	00
	Μ.	Unemployment compensation (from schedule 1)	19	M	. 00	M	·	00
	Ν.	Taxable social security benefits	5b	N	. 00	N		00
	О.	Other income (from schedule 1)	21	0	. 00	0		00
	Ρ.	Total - Add Lines A through O		P	. 00	P	·	00
		Less: federal adjustments to income (from schedule 1)	36	Q	. 00	Q		00
	R.	SUBTOTAL (Line P - Line Q) If no modifications to income,	7	R				00
		enter this amount on Part C, Line 1	7	R	. 00	R		00
	S.	Missouri modifications - additions to federal adjusted gross income		S	. 00	S		00
	_	(Missouri source from Form MO-1040, Line 2)		3		3		00
	Τ.	Missouri modifications - subtractions from federal adjusted gross income		Т	_ 00	Т		00
		(Missouri source from Form MO-1040, Line 4)						00
	U.	MISSOURI INCOME (Missouri sources). Line R plus Line S, minus		U	. 00	U		00
		Line T. Enter this amount on Part C, Line 1						00
I	Miss	souri Income Percentage						
				Yo	ourself or	Spous	e	
				One	Income Filer	(On A Combine	ed Return	I)
	1.	Missouri Income - Enter wages, salaries, etc. from Missouri. (You must	t					
		file a Missouri return if the amount on this line is more than \$600)	1Y		. 00 15	s		00
2	2.	Taxpayer's total adjusted gross income (From Form MO-1040, Lines 5Y	1					
Гап		and 5S or from your federal form if you are a military nonresident and yo						
-		are not required to file a Missouri return)	2Y		. 00 25	5		00
	3.	Missouri Income Percentage - Divide Line 1 by Line 2. If greater than						
		100%, enter 100%. (Round to a whole percent such as 91% instead of						
		90.5% and 90% instead of 90.4%. However, if percentage is less than						
		0.5%, use the exact percentage.) Enter percentage here and on Form	2		% 35			%
		MO-1040, Lines 26Y and 26S	3Y		/0 33			/0
	Un	der penalties of perjury, I declare that I have examined this form and to	the best of m	iv kno	wledge and believe it is t	true. correct. an	d complet	te.
		claration of preparer (other than taxpayer) is based on all information o		•	-			
		enalty of up to \$500 shall be imposed on any individual who files a frive			ing internetiger to prov	Sin Shapton	,	,
lle								
Signature	Sig	nature			Date (MM/D	וזזו <i>ש</i> י ר ר		1
lgic								
	Sn	ouse's Signature (if filing combined, BOTH must sign)			Date (MM/D)D/YY)	L	
]		

Part A, Line 1: Nonresidents of Missouri

If you are a Missouri nonresident and had Missouri source income, complete Part A, Line 1, Part B, and Part C. Attach a copy of your federal return, Form(s) W-2 and 1099 and this form to your Missouri return.

Part A, Line 2: Part-Year Resident

If you were a Missouri part-year resident with Missouri source income and income from another state; you may use Form MO-NRI or Form MO-CR, whichever is to your benefit. When using Form MO-NRI, complete Part A, Line 2, Part B, and Part C. Missouri source income includes any income (pensions, annuities, etc.) that you received while living in Missouri. Attach a copy of your federal return, Form(s) W-2 and 1099 and this form to your Missouri return.

Part A, Line 3: Military Nonresident Tax Status

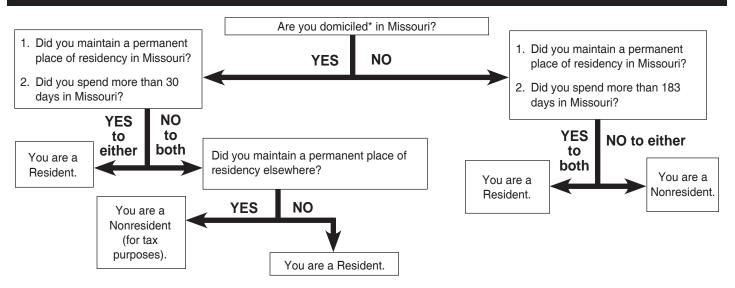
Missouri Home of Record - If you have a Missouri home of record and you:

- a) Did not have any Missouri income other than military income, were not in Missouri for more than 30 days, did not maintain a home in Missouri during the year, but did maintain living quarters elsewhere, you qualify as a nonresident for tax purposes. Complete Part A, Line 3 and enter "0" on Part C, Line 1.
- b) Did have Missouri income other than military income, were in Missouri for more than 30 days or maintained a home in Missouri during the year, you cannot use this form. You must file Form MO-1040 because 100 percent of your income is taxable, including your military income. **Do not complete this form.**
- c) Did not have Missouri income other than military income but spent more than 30 days in Missouri or maintained a home in Missouri during the year, you must file Form MO-1040 because 100 percent of your income is taxable, including your military income. **Do not complete this form.**
- d) Are married to a Missouri resident, who is not in the military, but lives with you outside of Missouri on military orders, you may use Form MO-NRI to calculate your Missouri income percentage. However, any income earned by your spouse is taxable to Missouri. Your spouse is not eligible to complete Form MO-NRI.

Military Nonresident Stationed in Missouri - If you are a military nonresident, stationed in Missouri and you:

- a) Earned non-military income while in Missouri You must file Form MO-1040. Complete Part A, Line 3, Part B and Part C. The nonresident military pay should be subtracted from your federal adjusted gross income using Form MO-A, Part 1, Line 10, as a "Military (nonresident) Subtraction".
- b) Only had military income while in Missouri You may complete a Military No Return Required Form online at <u>https://mytax.mo.gov/rptp/portal/business/military-noreturn</u>.
- **Note:** If you file a joint federal return, you **must** file a combined Missouri return (regardless of whom earned the income). Complete each column of Part B and Part C of this form. Do not combine incomes for you and your spouse.

Use this diagram to determine if you or your spouse are a RESIDENT OR NONRESIDENT




*Domicile (Home of Record) - The place an individual intends to be his or her permanent home; a place that he or she intends to return whenever absent. A domicile, once established, continues until the individual moves to a new location with the true intention of making his or her permanent home there. An individual can only have one domicile at a time.



~	Form Missouri Department of Revenue 2018 Home Energy Audit Expense	Department Use Only (MM/DD/YY)
Tax	al Security Number	Spouse's Social Security Number Spouse's Name
City		State ZIP Code
Qualifications	incurred for the audit and the implementation of any energy efficiency \$1,000, for a single taxpayer or \$2,000 for taxpayers filing combined	y to complete a home energy audit may deduct 100 percent of the costs recommendations made by the auditor. The subtraction may not exceed returns. To qualify for the subtraction, you must have incurred expenses nust not have been excluded from your federal adjusted gross income or
Instructions	In the spaces provided below: • Report the name of the auditor who conducted the audit • Report the auditor's certification number • Summarize each of the auditor's recommendations • Enter the amount paid for the audit on Line A • Enter the total amount paid to implement the energy efficiency recommendations on Line B	 Enter the total amount paid for the audit and any implemented recommendations on Line C Attach applicable receipts Attach completed MO-HEA and receipts to Form MO-1040
	Auditor Name	Auditor Certification Number
Auditor Summary	Summary of Recommendations 1 2 3 4 5 A. Amount paid for audit B. Amount paid to implement recommendations	
	C. Total Paid - Add Lines A and B and enter here	
	 D. Enter \$1,000 if a single filer or \$2,000 if filing a combined return E. Amount from Line C or Line D, whichever is less. Enter here and filing a combined return, you may split the amount reported on Line Line C or L	on Form MO-A, Line 14. If you are





Social Security Number

-	-	
Spouse's Social Secu	urity Number	
-	-	

Complete this worksheet and attach it, along with proof of premiums paid, to Form MO-1040 if you included health insurance premiums paid as an itemized deduction or had health insurance premiums withheld from your social security benefits.

If you had premiums withheld from your social security benefits, complete Lines 1 through 4 to determine your taxable percentage of social security income and the corresponding taxable portion of your health insurance premiums included in your taxable income.

1.	Enter the amount from Federal Form 1040, Line 5a. If \$0, skip to Line 6 an premiums paid		•	nce 	1	. 00
2.	Enter amount from Federal Form 1040, Line 5b				2	. 00
3.	Divide Line 2 by Line 1				3	%
			Yourself (Y)		Spouse (S)	
4.	Enter the health insurance premiums withheld from your social security income	4Y		00	4S	. 00
5.	Multiply the amounts on Line 4Y and 4S by the percentage on Line 3	5Y		00	5S	. 00
6.	Enter the total of all other health insurance premiums paid, which were not included on 4Y or 4S	6Y		00	6S	. 00
7.	Add the amounts from Lines 5 and 6	7Y		00	7S	. 00
8.	Add the amounts from Lines 7Y and 7S				8	. 00
9.	Divide Line 7Y and 7S by the total found on Line 8. If you itemized on your federal return and your federal itemized deductions included					
	health insurance premiums as medical expenses, go to Line 10. If not, go to Line 15	9Y		%	9S	%
10.	Enter the amount from Federal Schedule A, Line 1				10	. 00
11.	Enter the amount from Federal Schedule A, Line 4				11	. 00
12.	Divide Line 11 by Line 10 (round to full percent)				12	%
13.	Multiply Line 8 by percent on Line 12				13	. 00
14.	Subtract Line 13 from Line 8				14	. 00
15.	Enter your federal taxable income from Federal Form 1040, Line 10				15	. 00
16.	If you itemized on your federal return and completed Lines 10 through 14 a Line 14 or Line 15, whichever is less. If not, enter the amount from Line 8 c				16	. 00
17.	Multiply Line 16 by the percentage on Line 9Y and Line 9S. Enter the amounts on Line 17Y and 17S of this worksheet on Line 12 of Form MO-A	17Y		00	175	. 00
				_		

18351010001

2		Missouri Department of Revenue	MM/DD/YY)
-[_	This form must be attached to Form MO-1040 or MO-1	1040P.
Soc	ial Se	al Security Number Date	of Birth (MM/DD/YYYY)
Firs	t Nam	Name M.I. Last f	Name
Spo	use's	se's Social Security Number Spou	se's Date of Birth (MM/DD/YYYY)
Spo	use's	se's First Name M.I. Last I	Name
Filing	status	 A. 65 years of age or older - You must be a full year resident. (Att B. 100% Disabled Veteran as a result of military service (Attach lett C. 100% Disabled (Attach letter from Social Security Administration D. 60 years of age or older and received surviving spouse benefit Select only one filing status. If married filing combined, you must result Single Married - Filing Combined Married - Living Failure to provide the following attachments will result receipt(s), Verification of Rent Paid (Form 5674) or a signed 	ter from Department of Veterans Affairs - see instructions.) on or Form SSA-1099.) s (Attach Form SSA-1099.) eport both incomes. Separate for Entire Year Ilt in denial or delay of your claim:
	1.	1. Enter the amount of income from Form MO-1040, Line 6 or Form M	10-1040P, Line 4
	2.	 Enter the amount of nontaxable social security benefits received by minor children before any deductions and the amount of social sec retirement benefits. Attach Form(s) SSA-1099 or RRB-1099 (TIER I 	urity equivalent railroad
Income	3.	 Enter the total amount of pensions, annuities, dividends, rental incor included in Line 1. Include tax exempt interest from MO-A, Part 1, Li MO-1040). Attach Form(s) W-2, 1099, 1099-R, 1099-MISC, 1099-IN 	ne 8 (if filing Form
	4.	4. Enter the amount of railroad retirement benefits (not included in Line Attach Form RRB-1099-R (Tier II). If filing Form MO-1040, refer to	
	5.	5. Enter the amount of veterans payments or benefits before any dedu Attach letter from Veterans Affairs (see instructions)	
		18323010001	

For Privacy Notice, see Instructions.

	6.	Enter the total amount received by you, your spouse, and your minor children from: public assistance, SSI, child support, or Temporary Assistance payments (TA and TANF). Attach a letter from the Social Security Administration that includes the total amount of assistance received and Form 1099 from Employment Security, if applicable	6
	7.	Enter the amount of nonbusiness loss(es). You must include nonbusiness loss(es) in your household income (as a positive amount) here. (Include capital loss from Federal Form 1040, Schedule 1, Line 13.)	7
ontinued)	8.	Total household income - Add Lines 1 through 7 and enter the total here	8
Income (continued)	9.	 Enter the appropriate amount from the options below	
	10.	 Net household income - Subtract Line 9 from Line 8 and enter the amount here	10 .00
		 If you owned and occupied your home for the entire year and Line 10 is greater than \$30,000, you are not eligible to file this claim. 	
Real Estate or Rent	11.	If you owned your home, enter the total amount of property tax paid for your home, less special assessments, or \$1,100, whichever is less. Attach a copy of paid real estate tax receipt(s). If your home is on more than five acres or you own a mobile home, attach the Assessor's Certification (Form 948)	11 . 00
Real Est	12.	If you rented, enter the total amount from Certification of Rent Paid (Form(s) MO-CRP), Line 9 or \$750, whichever is less. Attach a completed Verification of Rent Paid (Form 5674). Note : If you rent from a facility that does not pay property tax, you are not eligible for a Property Tax Credit	12 .00
dit	13.	Enter the total of Lines 11 and 12, or \$1,100, whichever is less	13 . 00
Credit	14.	Apply Lines 10 and 13 to the chart in the instructions for MO-1040, pages 49-51 or MO-1040P, pages 29-31 to figure your Property Tax Credit. You must use the chart to see how much credit you are allowed. Enter this amount on Form MO-1040, Line 37 or Form MO-1040P, Line 17	14 .00
		Department Use Only	
	A	K R U	

This form must be attached to Form MO-1040 or Form MO-1040P.



5	Form MO-CRP must be provided for each rental location in which you Missouri Department of Revenue 2018 Certification of Rent Paid	
_		
1.	Social Security Number Spouse's Social Security Number	
2.	Select this box if related to your landlord. If so, explain. Name (First, Last)	
	Physical Address of Rental Unit (P.O. Box Not Allowed) Apartment	Number
	City State ZIP Code	
3.	Landlord's Name (First, Last)	
	Landlord's Last 4 Digits of Social Security Number Landlord's Federal Employer Identification Number (FEIN) - if app	licable
	Landlord's Street Address (Must be completed) Apartment	Number
	City State ZIP Code	
	Landlord's Phone Number (Must be completed) From: Rental Period During Year (MM/DD/YY) To: (MM/DD/YY)	
5.	Enter your gross rent paid. Attach a completed Verification of Rent Paid (Form 5674). If you received housing assistance, enter the amount of rent you paid. Note: If you rent from a facility that does not pay property tax, you are not eligible for a Property Tax Credit	. 00
7.	Select the appropriate box below and enter the corresponding percentage on Line 7	%
	A. Apartment, House, Mobile Home, or Duplex - 100% F. Low Income Housing - 100% (Rent cannot exceed 40% of thousehold income.)	otal
	B. Mobile Home Lot - 100% G. Shared Residence – If you shared your rent with relatives or f C. Boarding Home or Residential Care - 50% (other than your spouse or children under 18), select the apprendict of the provided of	
	D. Skilled or Intermediate Care Nursing Home - 45% box based on the additional persons sharing rent: 1 (50%) 2 (33%) 3 (25%)	
	E. Hotel - 100%; if meals are included - 50%	
8.	Net rent paid - Multiply Line 6 by the percentage on Line 7	. 00
9.	Multiply Line 8 by 20%. Enter amount here and on Line 10 of Form MO-PTC or Line 12 of Form MO-PTS	. 00
Тах	For Privacy Notice, see instructions. Form MO-CRP (Revis	ed 12-2018)

Attach to Form MO-PTC or MO-PTS and mail to the Missouri Department of Revenue.

5	
C	MO-TC
-	

Missouri Department of Revenue 2018 Miscellaneous Income Tax Credits

Department Use Only			
(MM/DD/YY)			

Name	
(Last, First)	Social Security
(Last, 1 list)	Number
Spouse's Name	Spouse's Social
(Last, First)	Security Number
(Last, First) Corporation	Charter
Name	Number
Missouri Tax	Federal Employer
I.D. Number	I.D. Number

• Benefit Number - The number is the last six (6) digits of the number located on your Certificate of Eligibility. Example: For benefit, ABC-2018-12345-123456, enter 123456, on Form MO-TC.

· Alpha code - The three (3) character code located on the back of this form. Each credit is assigned an alpha code to ensure proper processing of the credit claimed.

• If you are claiming more than 10 credits, attach additional MO-TC(s).

	Benefit Number (See example above)	Alpha Code (3 characters) from back	Credit Name Each credit will apply against your tax liability in the order they appear below		Yourself Corporation Income Fiduciary	Spouse (on a combined return)
		IIOIII Dack			Column 1	Column 2
1.				1.	00	00
2.				2.	00	00
3.				3.	00	00
4.				4.	00	00
5.				5.	00	00
6.				6.	00	00
7.				7.	00	00
8.				8.	00	00
9.				9.	00	00
10.				10.	00	00
11.	Subtotals - add Lines 1	I through 10		11.	00	00
12.			om Form MO-1040, Line 29Y for yourself and Line 29S for your spouse, 16 for income from or Form MO-1041, Line 18	12.	00	00
13.	Total Credits - add am	ounts from Lin	e 11, Columns 1 and 2. (Enter here and on Form MO-1120, Line 18; Form M Line 13 cannot exceed the amount on Line 12, unless the credit is refundable			00

Use Column 1 if you are filing:

· An individual income tax return with a single type filing status;

• A fiduciary return; or,

Instructions

If you are filing a combined return and both you and your spouse have income:

• Use Column 1 for yourself and Column 2 for spouse.

· Both names must be on the credit certificate.

• A corporation income tax return.

If you are a shareholder or partner claiming a credit, attach a copy of the shareholder listing or Federal Schedule K-1, specifying your percentage and the corporation's percentage of ownership.

I declare under penalties of perjury that I employ no illegal or unauthorized aliens as defined under federal law and that I am not eligible for any tax exemption, credit or abatement if I employ such aliens. I also declare that if I am a business entity, I participate in a federal work authorization program with respect to the employees working in connection with any contracted services and I do not knowingly employ any person who is an unauthorized alien in connection with any contracted services.

Use this form to claim income tax credits on Form MO-1040, MO-1120, or MO-1041. Attach to Form MO-1040, MO-1120, or MO-1041.



For Privacy Notice, see instructions.

Form MO-TC (Revised 12-2018)

Miscellaneous tax credits are administered by various agencies. For more information, forms, and approval to claim these credits, contact the following Departments. Visit http://dor.mo.gov/taxcredit/ for a description of each credit and more contact information for agencies administering each credit.

	Missouri Department of Economic Dov	alonment		Missouri Department of Povonue (C	ontinued)			
	Missouri Department of Economic Dev	-		Missouri Department of Revenue (C	-			
Alpha	P.O. Box 118, Jefferson City, MO 6510 http://www.ded.mo.gov	2-0118 Attach to	BFT BTC	Bank Franchise Tax Bank Tax Credit for S Corporation	Form INT-2, INT-2-1 Form BTC, and Form Shareholders INT-3,			
Alpha Code AFI BFC	Name of Credit and Phone Number Alternative Fuel Infrastructure - (573) 751-2254 New or Expanded Business Facility - (573) 526-5417	Form MO-TC Certificate* Schedule 150,	CIC	Children in Crisis	2823, INT-2, Fed. K- Contribution Verification from			
BJI DAL	Brownfield "Jobs and Investment" - (573) 522-8004 Distressed Area Land Assemblage - (573) 522-8006	Fed. K-1, Form 4354 Certificate* Certificate*	CFC	Champion for Children	Issuing Agency Contribution Verification from Issuing Agency			
DFH DPC	Dry Fire Hydrant - (573) 751-9048 Development Tax Credit - (573) 526-3285	Certificate* Certificate*	DAC	Disabled Access	Federal Form 8826 and Form MO-8826			
EZC FDA FPC	Enterprise Zone - (573) 522-2790 Family Development Account - (573) 751-4539 Film Production - (573) 751-9048	Schedule 250, Fed. K-1, Form 4354 Certificate* Certificate*	DAT FPT SHC SSC	Residential Dwelling Accessibility Food Pantry Tax Self-Employed Health Insurance Public Safety Officer Surviving Spouse	Form MO-DAT Form MO-FPT Form MO-SHC Form MO-SSC			
HPC ISB ICT	Historic Preservation - (573) 522-8004 Small Business Investment (Capital) - (573) 526-5417 Innovation Campus Tax Credit - (573) 751-4539	Certificate* Certificate* Certificate*	Missouri Agricultural and Small Business Development Authority					
MQJ MWC	Missouri Quality Jobs - (573) 751-4539 Missouri Works Credit - (573) 522-9062	Certificate* Certificate*		•				
NAC NEC	Neighborhood Assistance - (573) 522-2629 New Enterprise Creation - (573) 522-2790	Certificate* Certificate*	P.O. Box 630, Jefferson City, MO 65102-0630 http://www.agriculture.mo.gov • (573) 751-2129					
NEZ NMC RCC RCN REC RTC SBG	New Enhanced Enterprise Zone - (573) 751-4539 New Market Tax Credit - (573) 522-8004 Rebuilding Communities - (573) 526-3285 Rebuilding Communities and Neighborhood Preservation Act - (573) 522-8004 Qualified Research Expense - (573) 526-0124 Remediation - (573) 522-8004 Small Business Guaranty Fees - (573) 751-9048	Certificate* Certificate* Certificate* Certificate* Certificate* Certificate* Certificate*	Alpha Code APU FFC MPF NGC QBC	Name of Credit Agricultural Product Utilization Contributor Family Farms Act Meat Processing Facility Investment Tax Credit New Generation Cooperative Incentive Qualified Beef	Attach to <u>Form MO-TC</u> Certificate* Certificate* Certificate* Certificate* Certificate*			
SBI	Small Business Incubator - (573) 751-4539	Certificate* Certificate* Certificate* Certificate* Certificate*		Missouri Department of Natural Resources				
SEC SPC TDC WEC	Sporting Event Credit - (573) 522-8004 Sporting Contribution Credit - (573) 522-8004 Transportation Development - (573) 751-4539 Processed Wood Energy - (573) 526-1723		Jefferson City, MO 65105 http://www.dnr.mo.gov					
WGC YOC	Wine and Grape Production - (573) 751-9048 Youth Opportunities - (573) 751-4539	Certificate* Certificate*	Alpha <u>Code</u> CPC	Name of Credit and Phone Number Charcoal Producers - (573) 751-4817	Attach to <u>Form MO-TC</u> Certificate*			
	Missouri Development Finance B		0.0					
	P.O. Box 567, Jefferson City, MO 6510 http://www.mdfb.org • (573) 751-8		Missouri Department of Social Services					
Alpha		Attach to	Jefferson City, MO 65109 http://www.dss.mo.gov/dfas/taxcredit/index.htm • (573) 751-7533					
	Name of Credit	Form MO-TC	Alpha	-	Attach to			
BEC BUC	Bond Enhancement Missouri Business Use Incentives for Large Scale Development (BUILD)	Certificate* Certificate*	•	Name of Credit Diaper Bank Developmental Disability Care Provider	Form MO-TC Certificate* Certificate*			
DRC EFC IDC	Development Reserve Contribution Credit Export Finance Infrastructure Development	Certificate* Certificate* Certificate*		Shelter for Victims of Domestic Violence Maternity Home Pregnancy Resource	Certificate* Certificate* Certificate*			
	Misseuri Heusing Development Com	mission	RTA	Residential Treatment Agency	Certificate*			
	Missouri Housing Development Com 3435 Broadway, Kansas City, MO 64		SCH	School Children Health and Hunger	Certificate*			
Alpha	http://www.mhdc.com			Missouri Department of Hea Division of Senior Service				
Code AHC LHC	Name of Credit and Phone Number Affordable Housing Assistance - (816) 759-6878 Missouri Low Income Housing - (816) 759-6878			P.O. Box 570, Jefferson City, MO 651 http://www.dhss.mo.gov	Attach to			
	Minor Development (D	8609 (first year)	SCT	Name of Credit and Phone Number Shared Care - (573) 751-4842	Form MO-TC Must Register Each Year With Division of			
Missouri Department of Revenue P.O. Box 2200, Jefferson City, MO 65105-2200					Senior and Disability Services - Attach			
Alpha	http://dor.mo.gov/ • (573) 751-3220 or (57				Form MO-SCC			
	Name of Credit Special Needs Adoption	Form MO-TC Form ATC, and Federal Form 8839						

* Must be approved by the issuing agency

Must be approved by the issuing agency Individuals with speech or hearing impairments may call TTY (800) 735-2966 or fax (573) 522-1762.

36

Form MO-TC (Revised 12-2018)

		Missouri Department of Revenue 2018 Underpayment of Estimated Tax By Individuals Attach this form to Form MO-1040.	Department Use Only (MM/DD/YY)						
		curity Number	Spouse's Social Security Number						
Addi	ress,	City, State, and ZIP Code							
lf (a)	a.Y b.A c.Y	qualify for the Short Method to calculate your penalty. You may use ou qualify to use the Short Method on the Federal Form 2210 or Il withholding and estimated tax payments were made equally throu fou do not annualize your income. lies or both (b) and (c) apply to you, complete Part I, Required Annu ayment and Part III, Regular Method.							
Part I - Required Annual Payment	2. 3. 4.	Enter your 2018 tax after credits (Form MO-1040, Line 30 less app Property Tax Credit from Line 37) Multiply Line 1 by 90% (66 2/3% for qualified farmers) Withholding Taxes - Do not include any estimated tax payments of Subtract Line 3 from Line 1. If less than \$500, stop here; do not co You do not owe the penalty Enter the tax shown on your 2017 tax return. If you did not file a 20 Tax Credit Claim, skip line 5 and enter the amount from Line 2 on I Required Annual Payment - Enter the smaller of Line 2 or Line 5 Line 6, stop here; you do not owe the penalty. Do not file Form MC	1 2 n this line						
Part II - Short Method	8. 9. 10. 11.	Enter the amount, if any, from Line 3 above Enter the total amount, if any, of estimated tax payments you made Add Lines 7 and 8 Total Underpayment for Year - Subtract Line 9 from Line 6. If zer penalty. Do not file Form MO-2210 Multiply Line 10 by .02938 If the amount on Line 10 was paid on or after 04/15/19, enter 0 (ze before 04/15/19, make the following computation to find the amount Amount on Number of days paid Line 10 X before 04/15/19	8 9 o or less, stop here; you do not owe the 10						
	13.	Penalty - Subtract Line 12 from Line 11. Enter result here and on F	orm MO-1040, Line 48						

Part II Instructions - Short Method

- A. **Purpose of the Form** Use this form to determine whether your income tax was sufficiently paid throughout the year by withholding or by estimated tax payments. If it is not, you may owe a penalty on the underpaid amount.
- B. Short Method You may use the Short Method if you qualify to use the Short Method on the Federal Form 2210 or, all withholding and estimated tax payments were made equally throughout the year and you do not annualize your income.

If you do not qualify to use the Short Method, you must use the Regular Method.



Section A - Figure Your Underpayment

Complete Lines 14 through 19. If you meet any of the exceptions (see instruction D) to the penalty for all quarters, omit Lines 14 through 19 and go directly to Line 20.

14.	Required annual payment (Enter payment as computed on Part I, Line 6)									
		Due Dates of Installments								
		Apr. 15, 2018	Jun. 15, 2018	Sept. 15, 2018	Jan. 15, 2019					
15.	Required installment payments									
16.	Estimated tax paid									
17.	Overpayment of previous installments									
18.	Total payments									
19.	Underpayment of current installment									
19a.	Overpayment of current installment									
19b.	Underpayment of previous installments									
19c.	Total overpayment									
19d.	Total underpayment									

Section B - Exceptions To The Penalty

hod	See instruction D - For special exceptions see instruction I for service in a "combat zone", and instruction J for farmers.											
r Metho	20.	Total amount paid and withheld from January 1 through the installment date indicated										
Part III - Regular	21.	Exception No. 1 - prior year's tax	25% of 2017 Tax	50% of 2017 Tax	75% of 2017 Tax	100% of 2017 Tax						
		2017 tax										
	22.	Exception No. 2 - tax on prior year's income using 2018 rates and exemptions	25% of Tax	50% of Tax	75% of Tax	100% of Tax						
			22.5% of Tax	45% of Tax	67.5% of Tax							
	23.	Exception No. 3 - tax on annualized 2018 income										
	24.	Exception No. 4 - tax on 2018 income over 3, 5, and 8 month periods	90% of Tax	90% of Tax	90% of Tax							

Section C - Figure the Penalty

Complete I	_ines 2	25 tl	hrough	ו 29
------------	---------	-------	--------	------

25.	Amount of underpayment								
26.	Date of payment, due date of installment, or April 15, 2019, whichever is earlier.								
27a.	Number of days between the due date of installment, and either date of payment, the due date of the next installment, or December 31, 2018, whichever is earlier								
27b.	Number of days from January 1, 2019 or installment date to date of payment or April 15, 2019								
28a.	Multiply the 4% annual interest rate times the amount on Line 25 for the number of days shown on Line 27a								
28b.	Multiply the 4% annual interest rate times the amount on Line 25 for the number of days shown on Line 27b								
28c.	Total Penalty (Line 28a plus Line 28b)								
29.									
	Penalty". If you have an underpayment on Line 47 of Form MO-1040, enclose your check or money order for payment in the amount equal to the total of Line 47 and the penalty amount on Line 48. If you have an overpayment on Line 46, the Department of Revenue will reduce your overpayment by the amount of penalty								
		1							

Note: If this form is not filed with Form MO-1040, attach check or money order payable to "Department of Revenue" and mail.

Taxation Division P.O. Box 329 Jefferson City, MO 65107-0329 E-mail: income@dor.mo.gov



Part III Instructions - Regular Method

- A. **Purpose of the Form** Use this form to determine whether your income tax was sufficiently paid throughout the year by withholding or by estimated tax payments. If it is not, you may owe a penalty on the underpaid amount.
- B. Filing an Estimated Tax Payment and Paying the Tax for Calendar Year Taxpayers If you file returns on a calendar year basis and are required to file Form MO-1040ES, you are generally required to file an estimated tax payment by April 15, and to pay the tax in four installments. (If you are not required to file an estimated tax payment until later in the year because of a change in your income or exemptions, you may be required to pay fewer installments.) The chart below shows the due date for estimated tax payments and the maximum number of installments required for each.

Period Requirements First Met	Due Date of Estimated Tax Payments	Maximum Number of Installments Required
Between Jan. 1 and Apr. 1	Apr. 15	4
Between Apr. 2 and Jun. 1	Jun. 15	3
Between Jun. 2 and Sept.1	Sept. 15	2
After Sept. 1	Jan. 15	1

When the due date falls on a Saturday, Sunday, or legal holiday, the estimated tax payment will be considered timely if filed on the next business day.

- C. Fiscal Year Taxpayers Fiscal year taxpayers should substitute for the due dates above, the 15th day of the first and last months of the second quarter of your fiscal year; the 15th day of the last month of the third quarter; and the 15th day of the first month of your next fiscal year.
- D. Exception to the Penalty You will not be liable for a penalty if your 2018 tax payments (amounts shown on Line 20) equal or exceed any amount determined for the same period under the following exception provisions. You may apply a different exception to each underpayment. Please enclose a separate computation page for each payment. If none of the exceptions apply, complete Lines 15 through Line 29.

The percentages shown on Lines 21, 22, and 23, for the April 15, June 15, and Sept. 15 installment dates, are for calendar year taxpayers required to pay installments on four dates.

Exception 1 - Prior Year's Tax - This exception applies if your 2018 tax payments equal or exceed the tax shown on your 2017 tax return. The 2017 return must cover a period of 12 months and show a tax liability.

Exception 2 - Tax on Prior Year's Income using 2018 Rates and Exemptions - This exception applies if your 2018 tax withheld and estimated tax payments equal or exceed the tax that would have been due on your 2017 income if you had computed it at 2018 rates. To determine if you qualify for this exception, use the personal exemptions allowed for 2018, but use the other facts and law applicable to your 2017 return.

Exception 3 - Tax on Annualized 2018 Income - This exception applies if your 2018 tax payments equal or exceed 90 percent of the tax on your annualized taxable income for periods from the first of the year to the end of the month preceding that in which an installment is due. To annualize your taxable income, follow these four steps.

- (a) Figure your adjusted gross income less itemized deductions from the first of your tax year up to and including the month prior to that in which an installment is due; or, if you use the standard deduction, figure your adjusted gross income for that period.
- (b) Divide the result of step (a) by the number of months in your computation period.
- (c) Multiply the result of step (b) by 12.
- (d) Subtract the deduction for federal tax and, if you did not itemize, subtract the standard deduction. The result is your annualized taxable income.

Exception 3 may not be used for the fourth installment period.

Example I (Combined return)

1.	Wages, received during Jan., Feb., and Mar\$6,000
2.	Self-employment income during Jan., Feb., and Mar \$4,000
3.	Adjusted gross income\$10,000
4.	Annualized income (\$10,000 ÷ 3 x 12)\$40,000
5.	Less:
	(a) Standard deduction \$24,000
	(b) Federal tax (joint return)\$1,600
6.	(b) Federal tax (joint return)\$1,600 Annualized taxable income\$14,400



1800000001

If your tax withheld and estimated tax payment for the first installment period of 2018 were at least \$224 (22.5 percent of \$994) you do not owe a penalty for that period.

Exception 4 - Tax on 2018 Income Over Periods of 3, 5, and 8 months - This exception applies if your 2018 tax payments equal or exceed 90 percent of the tax on your taxable income for periods starting from the first of the year to the end of the month preceding that in which an installment is due. This exception does not apply to the fourth quarter. To determine if this exception applies for the first three quarters, figure your taxable income from January 1, 2018 to the end of the month preceding that in which an installment is due. Then compute your tax on that amount as though it represented your taxable income for 2018.

Example II (Combined return using standard deduction)

(1)	(2)	(3)	(4)	(5)
Computation Period	Income	Tax	90 percent of Tax	Tax Withheld
Jan. 1 to Mar. 31	\$15,000	\$0	\$0	\$275
Jan. 1 to May 31	\$30,000	\$163	\$147	\$458
Jan. 1 to Aug. 31	\$35,000	\$431	\$388	\$733

Since the amounts in column (5) are greater than those in column (4) for each of the first three computation periods, there is no penalty for the first three installment periods.

E. Figure the Addition to Tax - For Line 27a, enter the number of days from the due date of the installment to the date of payment or December 31, 2018, whichever is earlier. If the payment date on Line 26 is December 31, 2018, or later and the due date of the installment is April 15, 2018, then enter 260 days; for June 15, 2018, 199 days; and for September 15, 2018, 107 days.

For Line 27b, enter the number of days from January 1, 2019 or the 2019 installment due date to date of payment or appropriate due date of return, whichever is earlier. If the payment date is April 15, 2019, enter 105 days for the first, second, and third quarters and 90 days for the fourth quarter.

- F. Tax Withheld You may consider an equal part of the income tax withheld during the year as paid on each required installment date, unless you establish the dates on which the withholding occurred and consider it paid on those dates.
- G. **Overpayment** Apply as credit against the next installment any installment overpayment shown on Line 19a that is greater than all prior underpayments.
- H. Installment Payments If you made more than one payment for any installment, enclose a separate computation for each payment. If you filed your return and paid the balance of tax due on or before January 31, 2019, consider the balance paid as of January 15, 2019.
- Exception from the Addition to Tax for Service in a Combat Zone You may be exempt from a penalty for underpayment of estimated tax if you served in the U.S. Armed Forces in an area designated by the President as a combat zone under conditions which qualified you for hostile fire pay. If you are exempt for this reason, write on Line 19, for the applicable installment dates, "Exempt, combat zone."
- J. **Farmers** If (1) your Missouri gross income from farming is at least two-thirds of your total Missouri gross income and (2) you filed a Missouri Individual Income Tax Return and paid tax on or before March 1, 2019, you are exempt from charges for underpayment of estimated tax. If so, write on Line 1, "Exempt, farmer".

If you meet this gross income test but did not file a return or pay the tax when due, complete this form with respect to the last quarter only. Qualified farmers would enter all of Line 14 in the fourth quarter and calculate the appropriate underpayment.



Line-by-Line Instructions

Complete Lines 15 through 19d for each installment period, then complete Lines 25 through 29.

- 14. Enter the required annual payment, as computed on Part I, Line 6.
- 15. Divide the required annual payment (Line 14) by the number of required installments. If the estimated tax was the result of a change in income or exemptions during the year, you may require fewer installments. Otherwise, divide the required annual payment by four and place the amount in each column. (See instructions for farmers.)
- 16. Enter the amount of tax paid during the installment period. (The tax withheld throughout the year may be considered as paid in four equal parts on the due date of the installment, unless a different date is established.)
- 17. Enter the amount, if any, of overpayment reported on Line 19c from the previous installment period.
- 18. Enter the sum of Line 16 and Line 17.
- 19. If the amount on Line 15 is greater than the amount on Line 18, enter the difference here. You have underpaid for the installment period. If not, skip this line and go to Line 19a.
- 19a. If the amount on Line 18 is greater than the amount on Line 15, enter the difference here. You have overpaid for the installment period.
- 19b. Enter the amount of the underpayment (if any) from Line 19d of the previous column.
- 19c. and 19d.

If you filled in Line 19 of this column, add the amount on Line 19b to the amount on Line 19 and enter that total on Line 19d. If you filled in Line 19a of this column, and the amount on Line 19a is greater than any amount on Line 19b, enter the difference on Line 19c. You are overpaid. If the amount on Line 19b is greater than the amount on Line 19a, enter the difference on Line 19d. You are underpaid. See page 3 for instructions for Lines 20 through 24.

- 25. If you have an underpayment for the installment period and none of the exceptions on Lines 20 through 24 apply, enter on Line 25 the amount of the underpayment on Line 19d. If you do not have an underpayment, or if an exception applies, leave this blank and skip the remaining lines of the column.
- 26. Enter the date a payment was made on the installment, the due date of the following installment, or April 15, 2019, whichever is earlier. If more than one late payment was made to cover the installment, attach a separate computation for each payment during the installment period.
- 27a. Enter the number of days from the due date of the installment to the date entered on Line 26.
- 27b. Enter the number of days from January 1, 2019 (or a later date, if the installment date was after January 1) until either the date of the payment or April 15, 2019, whichever is earlier.
- 28a. Multiply the amount on Line 25 by the number of days on Line 27a. Divide this amount by 365 days and multiply the product by four percent. This is the penalty accruing on the underpayment during 2018.
- 28b. Multiply the amount on Line 25 by the number of days on Line 27b. Divide this amount by 365 days and multiply the product by four percent. This is the penalty accruing on the underpayment during 2019.
- 28c. Add the amounts on Lines 28a and 28b.
- 29. Add the sum of the amounts on Line 28c in the final column, if applicable.



Line 11 - Exempt Contributions Made to a Qualified 529 Plan

The state of Missouri allows a subtraction from federal adjusted gross income for the amount of annual contributions made to the Missouri Savings for Tuition Program (MOST), the 529 plan administered by the Missouri Education Deposit Program, or any other qualified 529 plan.

The maximum annual exempt contribution is \$8,000 for single individuals or \$16,000 for married couples filing a combined return. If you are a participant claiming a subtraction for a contribution made to the savings program, you must **attach your statement provided by the program manager.** The statement must be in the name of the plan participant (account owner) claiming the subtraction.

Line 12 - Qualified Health Insurance Premiums

Enter the amount you paid for health insurance premiums not to exceed your federal taxable income. Do not include any pre-tax premiums paid, any premiums excluded from federal taxable income, or any long term care insurance premiums. Use the worksheet on page 31 to determine your allowable subtraction.

Line 13 - Depreciation Adjustment

If you purchased an asset between July 1, 2002 and June 30, 2003, and you elected to use the 30 percent depreciation on your federal return, you may be able to subtract a portion of the depreciation. Enter the additional depreciation created by the Job Creation and Worker Assistance Act previously added back in prior years to the extent allowable by Section 143.121, (RSMo). This amount is computed by figuring the allowable depreciation prior to the Job Creation and Worker Assistance Act less the depreciation taken on your federal return. If you have previously taken an addition modification for a qualifying property, but have sold or disposed of the property during the taxable year, select the box on Line 13 and take a subtraction for the amount not previously recovered. Visit **http://dor.mo.gov/pdf/depreciation_examples.pdf** for more information and examples.

Line 14 - Home Energy Audit Expenses

Enter the amount you paid for the costs incurred for a home energy audit or the implementation of any energy efficiency recommendations, to the extent the amounts paid were not subtracted from federal taxable income. The amount of the subtraction is limited to \$1,000 for taxpayers filing a single return or \$2,000 for taxpayers filing a combined return. Please complete and attach the Home Energy Audit Expense (Form MO-HEA) found on page 30.

Line 15 - Exempt Contribution Made to a Qualified Achieving a Better Life Experience Program (ABLE)

The State of Missouri allows a subtraction from federal adjusted gross income for the amount of annual contributions made to the Achieving a Better Life Experience Program (ABLE). This plan is administered by the Missouri Achieving a Better Life Experience Board. The maximum annual exempt contribution is \$8,000 for single individuals or \$16,000 for married couples filing a combined return. If you contributed to ABLE and are claiming the subtraction on your Missouri income tax return, please attach one of the following with your return:

- Bank statements reporting/verifying the contribution date and contribution amount,
- Copies of cancelled checks,
- Form 5498-QA, or

• Other supporting documentation verifying the name of the individual who contributed to the ABLE account, contribution dates, and contribution amounts.

The documentation verifying contributions must be in the name of the individual claiming the subtraction.

Line 16 - Agriculture Disaster Relief

Enter the amount of payment received from a program that provides compensation to agricultural producers that have suffered a loss as a result of a disaster or emergency. This amount must be included in your Federal Adjusted Gross Income. Attach a copy of the Form 1099, as well as a Federal Schedule F and Federal Schedule K-1 if applicable, indicating the payment amount.

Line 17 - Business Income Deduction

The State of Missouri allows a subtraction from federal adjusted gross income in the amount of 5 percent for Missouri Source Business Deductions. Complete the worksheet below, only if you have Missouri source income and are claiming a Business Income Deduction. Please provide the Federal Form 1040 and all applicable schedule(s) for verification.

Worksheet for Missouri Source Business Deduction

	Yourself	Spouse				
1. Missouri-source net profit from						
Form 1040, Schedule(s) C, Line 31						
that is included in federal adjusted						
gross income. (Enter zero if negative.) 1Y		2S				
2. Missouri-source net profit(loss) from						
Form 1040 Schedule E, Part II, Line 32,						
that is included in federal adjusted						
gross income		2S				
3. Business income (Combine Line 1 and						
Line 2; amount cannot be less than						
zero.)	·	3S				
4. Business income deduction. Multiply Line	9					
3 by 5%. Enter on Form MO-A, Part I,						
Line 17	,	4S				
Enter the amount from Line 4 from the worksheet above on						
Form MO-A, Line 17.						

Line 18 - Total Subtractions

Add Lines 8 through 17. Enter the total on Form MO-A, Part 1, Line 18 and on Form MO-1040, Line 4.

Note: Do not include income earned in other states on Line 18. Complete Form MO-NRI or Form MO-CR. See Form MO-1040, Line 25 or Line 26.

Part 2 - Missouri Itemized Deductions

You cannot itemize your Missouri deductions if you took the standard deduction on your federal return. See pages 7 and 8, Line 13. You must itemize your Missouri deductions if you were required to itemize on your federal return.

Line 1- Federal Itemized Deductions

Include your total federal itemized deductions from Federal Form 1040, Line 8, and any **approved** cultural contributions (literary, musical, scholastic, or artistic) to a tax exempt agency or institution that is operated on a not-for-profit basis. **Cash contributions do not qualify.**

Lines 2 and 3 - Social Security Tax

Include the amount of the social security tax withheld from your Form(s) W-2. **This amount cannot exceed \$7,961.** Enter the total on Line 2. Repeat for your spouse and enter the total on Line 3.

Lines 4 & 5 - Railroad Retirement Tax

Include the amount of railroad retirement tax withheld from your wages, Tier I and Tier II, during 2018. **This amount cannot exceed \$12,636** (Tier I maximum of \$7,961 and Tier II maximum of \$4,675). Enter the total on Line 4. Repeat for your spouse and enter the total on Line 5. **If you have both social security and Tier I railroad retirement tax, the maximum deduction allowed is the amount withheld as shown on the Form(s) W-2 less, either the amount entered on Federal Form 1040, Line 72, or, if only one employer, the amount refunded by the employer.**

Line 6 - Medicare Tax

Include the total amount of Medicare tax for yourself and spouse (combined). If you are not subject to "additional Medicare tax" on your federal return, enter the amount from your Form(s) W-2. If you are subject to "additional Medicare tax" on your federal return, enter the amounts as calculated below. You must attach a copy of Federal Form 8959.

- Wage income: Form(s) W-2, Box 6, plus Line 7 of Federal Form 8959, minus Line 22 of Federal Form 8959;
- Railroad retirement compensation: Railroad retirement Medicare tax withheld on Form(s) W-2, Box 14, plus Line 17 of Federal Form 8959, minus Line 23 of Federal Form 8959.

Line 7 - Self-Employment Tax

Include the amount from Federal Form 1040, Line 57 minus Line 27, plus Federal Form 8959, Line 13; or Federal Form 1040NR, Line 55 minus Line 27, plus Federal Form 8959, Line 13.

Line 9 - State and Local Income Taxes

Include the amount of income taxes from Federal Form 1040, Schedule A, Line 5. The overall limit on state and local income taxes plus property taxes, is \$5,000 for married filing separately and \$10,000 for all other taxpayers (single, married filing combined, head of household). If the sum of these deductions exceed this limit, use the worksheet on MO-A, Part 2 worksheet to determine the state income tax portion of the state tax deduction.

Line 10 - Earnings Taxes

If you entered an amount on Line 9 and you live or work in the Kansas City or St. Louis area, you may have included earnings taxes. Include on Line 10 the amount of earnings taxes withheld shown on Form(s) W-2. See page 20, Diagram 1, Box 19.

Line 12 - Total Missouri Itemized Deductions

If your total Missouri itemized deductions are less than your standard deduction (see pages 7 and 8, Line 13), you should take the standard deduction on Form MO-1040, Line 13, unless you were required to itemize your federal deductions.

Part 3 - Pension and Social Security / Social Security Disability / Military Exemption

If you are claiming a pension, social security, social security disability, or military exemption, you must attach a copy of your federal return (pages 1 and 2), your Form(s) 1099-R, and SSA-1099. Failure to provide this information will result in your exemption being disallowed.

Public Pension Calculation

Public pensions are pensions received from any federal, state, or local government. If you have questions about whether your pension is a public or a private pension, contact your pension administrator.

Line 1 - Missouri Adjusted Gross Income

Include your Missouri adjusted gross income from Form MO-1040, Line 6.

Line 2 - Taxable Social Security Benefits

Include the taxable 2018 social security benefits for each spouse. This information can be found on:

• Federal Form 1040 - Line 5b

Line 6 - Taxable Public Pension

Include the taxable 2018 public pension for each spouse. This information can be found on:

• Federal Form 1040 - Line 4b

Do not include any payments from private pensions, social security benefits or railroad retirement payments on this line.

(Exception: If you are 100 percent disabled, you may consider railroad retirement as taxable public pension.)

Line 8 - Social Security or Social Security Disability Exemption

Include the amount from Lines 6Y and 6S from Part 3 of the MO-A, Section C (social security or social security disability calculation), unless you are a single individual with income greater than \$85,000 or a married couple with income greater than \$100,000. For single individuals with income greater than \$85,000 enter the amount from Line 8 of Section C. For married couples with income greater than \$100,000, multiply Line 8 by the percentages on Line 3Y and 3S of the Worksheet for Lines 4 and 5 (page 44), and enter those amounts here. If you are not eligible for the social security or social security disability exemption, enter a \$0 on Line 8.

Private Pension Calculation

Line 2 - Taxable Social Security Benefits

Include the taxable 2018 social security benefits. This information can be found on:

• Federal Form 1040 - Line 5b

Line 6 - Taxable Pension

Include the taxable 2018 pension received from private sources for each spouse. This information can be found on:

• Federal Form 1040 - Lines 4b

Do not include any payments from public pensions, social security benefits, or railroad retirement payments on this line.

Social Security or Social Security Disability Calculation

Line 4 - Taxable Social Security Benefits

To take the social security exemption, you must be age 62 or older. An individual that receives social security retirement benefits, partial benefits at age 62, full benefits at age 65 or older, or a disabled individual receiving social security disability income (SSDI), who reaches full retirement age during the taxable year and receives retirement benefits should include on Line 4, the amount of federal taxable benefits, which can be found on:

• Federal Form 1040 - Line 5b

Taxable social security benefits must be allocated by each spouse's share of the benefits received for the year. To determine each spouse's portion of the taxable social security on Line 4, complete Worksheet for Lines 4 and 5 below.

Line 5 - Taxable Social Security Disability Benefits

A disabled individual, receiving social security disability income (SSDI) for the entire taxable year should enter on Line 5, the amount of **federal taxable benefits**, which can be found on:

• Federal Form 1040 - Line 5b

Taxable social security disability benefits must be allocated by each spouse's share of the benefits received for the year. To determine each spouse's portion of the taxable social security disability on Line 5, complete the Worksheet for Lines 4 and 5 below.

Note: A taxpayer filing single, head of household, qualifying widow(er), or married filing separate may **not** enter amounts on both Line 4, Taxable Social Security Benefits, and Line 5, Taxable Social Security Disability Benefits. Report only Social Security Benefits on Line 4 and Social Security Disability Benefits on Line 5. However, if you are married filing a combined return, one spouse may enter an amount on Line 4 and the other spouse may enter an amount on Line 5.

Worksheet for Lines 4 and 5								
1. Total social security - Enter amount from: 1)								
 Federal Form 1040, Line 5a 								
Yourself	Spouse							
2. Enter each spouse's portion of								
the total social security	2S							
3. Divide Line 2Y and 2S by Line 1 3Y%	5 3S%							
4. Taxable social security								
Enter amount from: 4)								
• Federal Form 1040, Line 5b								
5. Multiply Line 4 by percentages								
on 3Y and 3S and enter amounts								
here and on Lines 4 or 5 of Part 3								
of the MO-A, Section C5Y	_ 5S							

Military Pension Calculation

A military pension is a pension received for your service in a branch of the armed services of the United States, including the Missouri Army Reserve and Missouri National Guard. You must reduce your military pension exemption by any portion of your military pension that is included in the calculation of your public pension exemption. Therefore, if you qualify for the public pension, make sure you complete the Public Pension Calculation (Section A) before you calculate your military pension exemption.

Line 1 - Taxable Military Retirement Benefits

Include your total military retirement benefits reported on Federal Form 1040, Line 4b. If you are filing a combined return and both spouses had military retirement, combine those amounts on Line 1.

Line 2 - Taxable Public Pension

Include your total retirement benefits from public sources (including military) reported on Federal Form 1040, Line 4b. If you are filing a combined return and both spouses had retirement benefits from public sources, combine those amounts on Line 2.

Line 4 - Military Benefits Included in Public Pension Exemption

Multiply the percentage calculated on Line 3 by the total public pension amount reported on Line 11 of Section A. If you did not claim a public pension, enter \$0.

Form MO-PTS

Information to Complete Form MO-PTS

If you qualify for the Property Tax Credit you must attach Form MO-PTS to your Form MO-1040 and mail to: Missouri Department of Revenue, P.O. Box 2800, Jefferson City, MO 65105-2800.

Important: You must complete Form MO-1040, Line 1 through Line 36, before you complete Form MO-PTS.

Note: If your filing status on Form MO-1040 is married filing combined, but you and your spouse lived at different addresses the entire year, you may file a separate Property Tax Credit Claim (**Form MO-PTC**). Do not include spouse name or social security number if you selected married filing separate. (**Example:** One spouse lives in a nursing home or residential care facility while the other spouse remains in the home the entire year.) If filing a separate **Form MO-PTC**, you cannot take the \$2,000 or \$4,000 deduction on Line 7 you cannot calculate your Property Tax Credit on Form MO-PTS.

Qualifications

Select the applicable box to indicate under which qualification you are filing the Form MO-PTS. You must select a qualification box to be eligible for the credit. Select **only** one box. **Attach the appropriate documentation to verify your qualification**. (The required documentation is listed behind each qualification on Form MO-PTS.)

Helpful Hints

If you are married and living together, you must file married filing combined and include all household income. Please use the social security number of the person filing the claim.

Line 2 - Social Security Benefits

Enter the amount of nontaxable social security benefits before any deductions and the amount of social security equivalent railroad retirement benefits. See the following to determine nontaxable benefits:

- Federal Form 1040, Line 5a less Line 5b
- Form(s) SSA-1099 and RRB-1099, total amount before deductions (if you did not include an amount on Federal Form 1040)

Lump sum distributions from Social Security Administration and other agencies must be claimed in the year in which they are received. **Attach Form SSA-1099 or RRB-1099 (TIER I).**

Helpful Hints

- Wait to file your return until you receive your Form SSA-1099 in January 2019. This form will list your benefits for the entire 2018 year. See the sample Form SSA-1099 on page 14.
- If you are receiving railroad retirement benefits, you should get two Forms RRB-1099. Form RRB-1099R shows annuities and pensions. Form RRB-1099 shows your social security equivalent railroad retirement benefits. Include the amount from Form RRB-1099 that states social security equivalent (usually Tier I benefits) on Line 2.

Line 3 - Exempt Interest and Pension Income

Enter the amount of pensions, annuities, rental income, dividends, or exempt interest income not included on Form MO-PTS, Line 1. (Do not include amount of excludable costs of pensions or annuities.) See the following to determine the amount of your pension or exempt interest:

- Form(s) 1099-R Total amount before deductions not included on Form MO-1040, Line 6 (Missouri adjusted gross income).
- Form 1099-INT Total amount not included on Form

MO-1040, Line 6 (Missouri adjusted gross income). Include tax exempt interest from Form MO-A, Part 1, Line 8.

If grants or long-term care benefits are made payable to a nursing facility, do not include as income or rent.

Line 4 - Railroad Retirement Benefits

Enter railroad retirement benefits **before deductions** for medical premiums or withholdings of any kind from Form MO-A, Part 1, Line 10. **Attach a copy of your Form RRB-1099-R.** (Do not include social security equivalent railroad retirement included on Line 2).

Line 5 - Veteran Benefits

If a veteran is 100 percent disabled **not due to military service**, payments and benefits are included in to property tax credit household income. Veteran payments and benefits include education or training allowances, disability compensation, grants, and insurance proceeds. A letter from the Veterans Administration detailing the amount of your benefits needs to be attached to the Property Tax Credit Schedule (Form MO-PTS).

If a veteran is 100 percent disabled as a result of military service, you are not required to include your veteran payments and benefits on Form MO-PTS. Attach to Form MO-PTS a letter from the Veterans Administration confirming the disability is 100 percent from military service.

If a veteran is less than 100 percent disabled, but is unable to engage in substantial gainful activity due to medical impairment(s) **resulting entirely from military service**, and such medical impairment(s) can be expected to result in death or has lasted or can be expected to last continuously for at least twelve months, you are not required to include your veteran payments and benefits on Form MO-PTS. Attach to Form MO-PTS a letter from the Veterans Administration confirming the medical impairment(s) resulted entirely from military service and makes you unable to engage in substantial gainful activity.

Note: To request a copy of the letter, call the Veterans Administration at (800) 827-1000.

If you are a surviving spouse receiving social security and your spouse was 100 percent disabled as a result of military service, all veteran payments and benefits must be included.

Line 6 - Public Assistance

Include the amount of public assistance, Supplemental Security Income (SSI), child support, unemployment compensation, and Temporary Assistance payments received by you and your **minor children**. Temporary Assistance payments include Temporary Assistance for Needy Families (TANF) payments. In Missouri, the program is referred to as Temporary Assistance (TA).

Helpful Hints

- Supplemental Security Income (SSI) is paid by the Social Security Administration. You have to request an SSI form indicating total benefits received either through a my Social Security account at <u>www.socialsecurity.gov/myaccount</u>, by calling 1-800-772-1213, or contacting your local Social Security office. If you have **minor children** who receive SSI benefits, the children do not qualify for a credit. However, if you qualify for a credit, you must include the children's SSI benefits on Line 6.
- If you receive temporary assistance from the Children's Division (CD) or Family Support Division (FSD), you must include **all** cash benefits received for your **entire** household. The Department of Revenue verifies this information and failure to include total benefits may delay your refund.

This includes any payments received from the government. Do not include the value of commodity foods, food stamps, or heating and cooling assistance. Attach a letter from the Social Security Administration that includes the total amount of assistance received and Form 1099 from Employment Security, if applicable.

Line 7 - Nonbusiness Loss(es)

Complete Line 7 only if nonbusiness losses reduced the amount reported on Form MO-PTS, Line 1. If Line 1 was reduced by nonbusiness losses, add back the amount of the loss on Line 7. A nonbusiness loss is a loss of income that did not result from a trade or business. (Losses from Federal Form 1040, Schedule F and Schedule C are considered business losses and should not be included here.)

Line 9 - Filing Deduction

If you are **Single or Married Living Separate**, enter \$0 on Line 9. If you are **Married and Filing Combined**, see below to determine the amount to enter on Line 9.

- If you **RENTED** or **did not** own your home for the **entire year**, enter \$2,000 on Line 9.
- If you **OWNED** and **OCCUPIED** your home for the **entire year**, enter \$4,000 on Line 9.

Line 10 - Net Household Income

Subtract Line 9 from Line 8 and enter amount on Line 10.

- If you **RENTED** or **did not** own and occupy your home for the **entire year**, the amount you enter on Line 10 cannot exceed \$27,500. If the amount of your net household income on Line10 is above \$27,500, and you are **not eligible** for the credit. There is no need to complete and submit the form.
- If you **OWNED** and **OCCUPIED** your home for the **entire year**, the amount you enter on Line 10 cannot exceed \$30,000. If the amount of your net household income on Line 10 is above \$30,000, you are **not eligible** for the credit. There is no need to complete and submit the form.

Note: Your home or dwelling is the place in which you reside in Missouri, whether owned or rented, and the surrounding land, not to exceed five acres, as is reasonably necessary for use of the dwelling as a home. A home may be part of a larger unit such as a farm or building partly rented or used for business.

Line 11 - Own Your Home

If you owned and occupied your home, include the amount of real estate tax you paid for 2018 only, or \$1,100, whichever is less. **Do not include special assessments (sewer lateral), penalties, service charges, and interest listed on your tax receipt.** You can only claim the taxes on your **primary** residence that you occupy. Secondary homes are not eligible for the credit.

Attach a copy of paid real estate tax receipts from the county and city collectors office. Mortgage and financial institution statements are not acceptable.

If you submit more than one receipt from a city or county for your residence, please submit a letter of explanation.

If your home or farm has more than five acres or you own a mobile home that is classified as personal property, an Assessors

Certification (Form 948) must be attached with a copy of your paid personal or real property tax receipt. If you own a mobile home and it is classified as real property, a Form 948 isn't needed. In such cases, you can claim property tax for the mobile home and if applicable, rent for the lot. A credit **will not** be allowed on vehicles and other items listed on the personal property tax receipt. If you share a home, report only the portion of real estate tax that was actually paid by you.

If you use your home for business purposes, the percentage of your home that is used for business purposes must be subtracted from your real estate taxes paid. If you need to use a Form 948 to calculate the amount of real estate tax, you must subtract the percentage of your home that is used for business purposes from allowable real estate taxes paid.

Example: Ruth has 10 acres surrounding her house. She needs to use a Form 948, because she is only entitled to receive credit for 5 acres. By her calculations, she enters \$500 on Form 948, Line 6. Ruth also uses 15 percent of her house for her business. She will multiply \$500 by 85 percent and enter this figure (\$425) on Form MO-PTS, Line 11.

Line 12 - Rent Your Home

Complete one Certification of Rent Paid (Form MO-CRP) for **each** rented home (including mobile home or lot) you occupied during 2018. The Form MO-CRP is on the back of the Form MO-PTS.

Helpful Hints

If you receive low income housing assistance, the rent you claim may not exceed 40 percent of your income. Please claim only the amount of rent you pay or your refund will be delayed or denied.

You cannot claim returned check fees, late fees, security and cleaning deposits, or any other deposits.

Helpful Hints

If you rent from a facility that does not pay real estate taxes, you are not eligible for a Property Tax Credit.

If your gross rent paid exceeds your household income, you must attach a detailed statement explaining how the additional rent was paid or the claim will be denied.

Add the totals from Line 9 on all Form(s) MO-CRP completed, and enter the amount on Line 12, or \$750, whichever is less. Attach a completed Verification of Rent Paid (Form 5674), along with Form(s) MO-CRP. Forms may be obtained by visiting the Department's website at: https://dor.mo.gov/forms/.

If you have the same address as your landlord, please verify the number of occupants and living units.

Line 13 - Total Real Estate Tax/Rent Paid

Add amounts from Form MO-PTS, Lines 11 and 12 and enter amount on Line 13, or \$1,100, whichever is less.

Example: Ester owns her home for three months and pays \$100 in property taxes. For nine months she rents an apartment and pays \$4,000 in rent. The amount on Line 9 of the Form MO-CRP is \$800 (\$4,000 x 20%). Form MO-PTS, Line 11, is \$100; Line 12 is \$750; and Line 13 is \$850. The \$800 for rent is limited on Line 12 to \$750.

Helpful Hints

• Real estate tax paid for a **prior year cannot** be claimed on this form. To claim real estate taxes for a prior year, you must file a claim for that year.

Example: If you paid your 2017 real estate tax in calendar year 2018, you must file a 2017 Property Tax Credit Claim.

• If you own your home and other adults (other than spouse) live there and pay rent, the rent must be included in your federal adjusted gross income.

Line 14 - Property Tax Credit

Apply Lines 10 and 13 to the Property Tax Credit Chart on pages 49, 50, and 51 to determine the amount of your property tax credit. If you have another income tax or property tax credit liability, this property tax credit may be applied to that liability in accordance with Section 143.782, RSMo. You will be notified if your credit is offset against any debts.

Information to Complete Form MO-CRP

Form MO-CRP must be completed by taxpayers who rented their home and are submitting a Property Tax Credit Claim.

If you rent from a tax exempt facility, you do not qualify.

- **Step 1:** Enter all information requested on Lines 1-5. If rent is paid to a relative, the relationship to the landlord must be indicated on Line 1. **Your claim may be delayed if you fail to enter all required information.**
- **Step 2:** Enter on Line 6 the gross rent paid. Exclude rent paid for any portion of your home used in the production of income, and the rent paid for surrounding land with attachments not necessary nor maintained for homestead purposes. Also, exclude any rent paid to your landlord on your behalf by any organization.
- **Step 3:** If you were a resident of a nursing home or boarding home during 2018, use the applicable percentage on Line 7. If you live in a hotel and meals are included in your rent payment, enter 50 percent; otherwise enter 100 percent. If two or more unmarried individuals over 18 years of age share a residence and each pay part of the rent, enter the total rent on Form MO-CRP, Line 6 and select the appropriate percentage on box G of Line 7. If the rent receipt is for the total rent amount, then the percentage on box G of the Form MO-CRP must be used to determine your credit.

If none of the reductions apply to you, enter 100 percent on Line 7.

- **Step 4:** Multiply Line 6 by the percentage on Line 7. Enter this amount on Form(s) MO-CRP, Line 8.
- **Step 5:** Multiply Line 8 by 20 percent and enter the result on Line 9. Add the totals from Line 9 on all completed Form(s) MO-CRP and enter the amount on Line 12 of Form MO-PTS.

Helpful Hints

- An apartment is a room or suite of rooms with separate facilities for cooking and other normal household functions.
- A boarding home is a house that provides meals, lodging, and the residents share common facilities.

Form 4340 Missouri Department of Revenue 2018 Individual Consumer's Use Tax Return				Department Use Only (MM/DD/YY)															
Due Date: 04/15/2019									Repo (MM	•	Period	1	2	1	8				
Miss Num	ouri Tax I.D.																		
2. La	st Name								First Nam	е				M.I.	SSN				
Stree	et Address								City							State	Zip		
3. Sp	oouse's Last Name								First Nam	e				M.I.	Spouse SS	SN SN			
Stree	et Address								City							State	Zip		
		4. Street Addre	ess					Cit	y		Zip	5. Inside City Limits	6. City/County Code(s)	/ 7 F	7. Taxable Purchases	8. Ta Rat		9. Amount Tax	t of
												☐ Yes							
												Yes							
15 P	rovide a description	of nurchases	VOILmad	le								Yes		10 T	otal Purchases		11. T	otal Due	
10.1			you muo														12.		
															Interest F Late Paym	or ent			
16.	One time purcha	ise 🔲 l exp	pect to m	iake futur	re taxable	e purcha	ses. (see	instruc	tions)			Additions To Ta			Tax	13.			
that	this is a true, accu				for filing	this re			ent of the tax due. Under penalties of perjury, I declare				Pay This Ar (U.S. Funds		14.				
17. S	ignature(s)						Dat	te (MM/I /	DD/YYYY) Daytime Telephone DOR ONLY										
	te check payable me tax return. If y This form is n See the addro	ou pay by cho not intended	eck, you d for us	authori e by b	ze the D	epartm	ent of R	evenue	to process	the che	eck electroni	cally. Any c	heck returned	l unpai	d may be pr	esente	d again		
 See the address and phone number below. What is Consumer's Use Tax? - Use tax is imposed on the storage, use, or consumption of tangible personal property in this state. You must pay consumer's use tax on tangible personal property stored, used, or consumed in Missouri unless you paid tax to the seller or the property is exempt from tax. If an out-of-state seller does not collect use tax from the purchaser is required to file a use tax return if the cumulative purchases subject to use tax exceed \$2,000 in a calendar year. Use tax is computed on the purchase price of the goods. Please refer to the Department's website for additional information: http://dor.mo.gov/personal/consumer. Taxable Purchases - Compile a list of all purchases you made during the is information from invoices, bills, credit card statements, and canceled checks. Examples are purchases you made from the Internet, catalogs, food purchases, TV, or telephone marketing, goods from foreign countries, and arcraft. The total of all purchases during the year that were not previously taxed must be used in computing the amount of use tax due. Select the box "Yes" if your address is inside the city limits. This information is used to determine the correct tax rate. Enter the taxable purchases are location during the tax period. Enter zero if you made no taxable purchases are for oach reporting location. For qualifying food purchases you made from the Internet, catalogs, food purchases, TV, or telephone marketing, goods from foreign countries, and arcraft. The total of all purchases during the year that were not previously taxed must be used in computing the amount of use tax due. Enter total tax due.							nd at eriod. eriod. et the es (1), each erest/												
 Due Date - The due date each year is April 15. When the due date fails on a Saturday, Sunday, or a legal holiday, the return and payment are considered timely if made on the next business day. Line by Line Instructions Enter your Missouri Tax ID Number. If you do not have a number, leave blank. Enter vour full name. Social Security Number. and complete address. 					you made subject to use tax. be issued a Missouri Tax ID number to ill not be required to register with the purchases, you will receive a preprinted 153-C) to complete each year by April 15, requency.														
			The u	se tax	rates n	nay be	found	on the	e Internet	at: <u>htt</u>	<u>p://dor.m</u>	o.gov/bu	siness/sale	es/rat	es/2018/.				
Mail to: Taxation Division Phone: (573) 751-28 P.O. Box 840 Fax: (573) 522-1762 Jefferson City, MO 65105-0840 TTY: (800) 735-2966 E-mail: salesuse@d					762 2966	no.gov	Ĺ	I			180210 ⁻			Revised 1					

47



What Is Form MO-1040V and Why Should I Use It?

Form MO-1040V, Individual Income Tax Payment Voucher, is the voucher you send with your payment when you do not make the payment with your income tax return. It is similar to vouchers returned with loan, utility, and credit card payments. Form MO-1040V ensures that your payment will be processed more efficiently and accurately. Form MO-1040V allows you to file your completed income tax return and send your payment at a later date. Your income tax return and payment are due no later than **April 15, 2019**.

When Should I Use Form MO-1040V?

If you have an amount due on an electronically filed return, or do not submit payment in full when you file your income tax return, send Form MO-1040V with your payment. DO NOT use Form MO-1040V for making extension payments. Please use Form MO-60, or visit our website to pay online.

How Do I Fill In the Payment Voucher?

Complete the name(s) and address block.

- Line 1 Enter your social security number (SSN) on Line 1. If you are filing a combined return, enter on Line 1 the first SSN as shown on your return.
- Line 2 Enter the first four letters of your last name on Line 2. See examples.

examples.		
Name	Enter	
John Brown	BROW	
Juan De Jesus	DEJE	
Joan A. Lee	LEE	Please use capital
Jean McCarthy	MCCA	letters as shown.
John O'Neill	ONEI	
Pedro Torres-Lopez	TORR 丿	

- Line 3 If you are filing a combined return, enter on Line 3 your spouse's SSN.
- Line 4 Enter the first four letters of your spouse's last name on Line 4. See examples for Line 2, above.
- Line 5 Enter the amount of your payment in whole dollars on Line 5.

How Do I Make My Payment?

- Make your check or money order payable to the "Missouri Department of Revenue." Do not send cash (U.S. funds only). Do not postdate your check; it will be cashed upon receipt. The Department of Revenue may collect checks returned for insufficient or uncollected funds electronically.
- Write your name, address, SSN, daytime telephone number, and "2018 MO Income Tax" on your check or money order.
- Detach the payment voucher at the perforation, and mail with your payment. Do not mail a copy of your previously filed return.
- Please mail your Form MO-1040V and payment to: Missouri Department of Revenue P.O. Box 371 Jefferson City, MO 65105-0371

Please print as shown below in black or dark blue ink. Do not use red ink or pencil.



Federal Privacy Notice

The Federal Privacy Act requires the Missouri Department of Revenue (Department) to inform taxpayers of the Department's legal authority for requesting identifying information, including social security numbers, and to explain why the information is needed and how the information will be used.

Chapter 143 of the Missouri Revised Statutes authorizes the Department to request information necessary to carry out the tax laws of the state of Missouri. Federal law 42 U.S.C. Section 405 (c)(2)(C) authorizes the states to require taxpayers to provide social security numbers.

The Department uses your social security number to identify you and process your tax returns and other documents, to determine and collect the correct amount of tax, to ensure you are complying with the tax laws, and to exchange tax information with the Internal Revenue Service, other states, and the Multistate Tax Commission (Chapters 32 and 143, RSMo). In addition, statutorily provided non-tax uses are: (1) to provide information to the Department of Higher Education with respect to applicants for financial assistance under Chapter 173, RSMo and (2) to offset refunds against amounts due to a state agency by a person or entity (Chapter 143, RSMo). Information furnished to other agencies or persons shall be used solely for the purpose of administering tax laws or the specific laws administered by the person having the statutory right to obtain it [as indicated above]. In addition, information may be disclosed to the public regarding the name of a tax credit recipient and the amount issued to such recipient (Chapter 135, RSMo). (For the Department's authority to prescribe forms and to require furnishing of social security numbers, see Chapters 135, 143, and 144, RSMo.)

You are required to provide your social security number on your tax return. Failure to provide your social security number or providing a false social security number may result in criminal action against you.

Missouri Department of Revenue											
کے 🚺 2018 Individual Income Tax			Social Security								
Payment Voucher (Form MO-	·1040\	V)		Number							
Please print. Make check payable to Missouri Departmer MO-1040V and payment to the Missouri Department of Jefferson City, MO 65105-0371.			Name Control								
Name											
					Spouse's Name Control						
Spouse's Name			Amount of Payment								
					(U.S. funds only) 🎙 🔄 📲						
Street Address											
City	State	ZIP C	ode		18347010001						
					Department Use Only						
Full payment of taxes must be submitted by April 15, 20 additions to tax for failure to pay. If you pay by check, you of Revenue to process the check electronically. Any returner	authoriz	ze the	Department Use Only								
again electronically.			Form MO-1040V (Revised 12-2018								

A. Enter amount from Line 10 here _

29,900

30,000

29,601

29.901

B. Enter amount from Line 13 here

C. Find where these two numbers "meet" below to figure your credit amount. Enter on Form MO-PTS, Line 14.

2018 Property Tax Credit Chart Amount from Line B above or from Form MO-PTS, Line 13 - Total Real Estate Tax Paid FROM - FROM · FROM ТО ТО TO FROM TO Refund is the actual total amount of allowable real estate tax paid, not to exceed \$1,100 (Form MO-PTS, Line 13). 14,300 Note: If you rent from a facility that does not pay property taxes, you are not eligible for a Property Tax Credit. 14,301 14,600 14,601 14,900 14,901 15,200 15,201 15,500 15,800 15,501 15,801 16,100 16,400 16,101 16,401 16,700 16,701 17,000 17,001 17,300 17,301 17,600 17,900 17,601 17,901 18,200 18,201 18,500 18,501 18,800 18,801 19,100 19,101 19,400 19,401 19,700 19,701 20,000 20,001 20,300 20,301 20,600 20,601 20,900 20,901 21,200 21,201 21,500 21,501 21,800 21,801 22,100 22,101 22,400 22,401 22,700 22,701 23,000 23,001 23,300 23,301 23,600 23,601 23,900 23,901 24,200 24,201 24,500 24,501 24,800 24,801 25,100 25,101 25,400 25,401 25,700 25,701 26,000 26,300 26,001 26,301 26,600 26,601 26,900 26,901 27,200 27,201 27,500 27,501 27,800 27,801 28,100 28,101 28,400 28,401 28,700 28,701 29,000 29,001 29,300 29,301 29,600

C. Find where these two numbers "meet" below to figure your credit amount. Enter on Form MO-PTS, Line 14.

Amount from Line B above or from Form MO-PTS, Line 13 - Total Real Estate Tax or 20% of Rent Paid

		FROM FROM FROM FROM]			
		726								526						
		720	701		031	020	001			520	301	470		420	401	
		750	705	- TO	675	(50	()5		575	550	525	F00		450	425	
			725	700		650	625	600			525	500		450	425	
FROM	TO												ivalent not le for a Pro			
1	14,300	728	703	678	653	628	603	578	553	528	503	478	453	428	403	
14,301 14,601	14,600 14,900	720	694	669	644	619	594	569	555	520	494	4/0	455	420	394	
14,901	15,200	709	684	659	634	609	584	559	534	509	484	459	434	409	384	
15,201	15,500	699	674	649	624	599	574	549	524	499	474	449	424	399	374	
15,501	15,800	689	664	639	614	589	564	539	514	489	464	439	414	389	364	
15,801	16,100	678	653	628	603	578	553	528	503	478	453	428	403	378	353	
16,101	16,400	666	641	616	591	566	541	516	491	466	441	416	391	366	341	
16,401	16,700	655	630	605	580	555	530	505	480	455	430	405	380	355	330	
16,701	17,000	643	618	593	568	543	518	493	468	443	418	393	368	343	318	
17,001	17,300	630	605	580	555	530	505	480	455	430	405	380	355	330	305	
17,301	17,600	618 604	593 579	568 554	543 529	518 504	493 479	468 454	443 429	418 404	393 379	368 354	343 329	318 304	293 279	
17,601 17,901	17,900 18,200	604 591	579	554 541	529 516	491	4/9	454	429	391	379	354 341	329	304 291	279	
18,201	18,500	577	552	527	502	477	452	427	402	377	352	327	302	277	252	
18,501	18,800	563	538	513	488	463	438	413	388	363	338	313	288	263	238	
18,801	19,100	548	523	498	473	448	423	398	373	348	323	298	273	248	223	
19,101	19,400	533	508	483	458	433	408	383	358	333	308	283	258	233	208	
19,401	19,700	518	493	468	443	418	393	368	343	318	293	268	243	218	193	
19,701	20,000	502	477	452	427	402	377	352	327	302	277	252	227	202	177	
20,001	20,300	486	461	436	411	386	361	336	311	286	261	236	211	186	161	
20,301	20,600	469	444	419	394	369	344	319	294	269	244	219	194	169	144	
20,601	20,900	452 435	427 410	402 385	377 360	352 335	327 310	302 285	277 260	252 235	227 210	202 185	177 160	152 135	127 110	
20,901 21,201	21,200 21,500	433	392	367	342	317	292	267	242	233	192	167	142	117	92	
21,201	21,300	399	374	349	324	299	274	249	224	199	174	149	124	99	74	
21,801	22,100	381	356	331	306	281	256	231	206	181	156	131	106	81	56	
22,101	22,400	362	337	312	287	262	237	212	187	162	137	112	87	62	37	
22,401	22,700	343	318	293	268	243	218	193	168	143	118	93	68	43	18	
22,701	23,000	323	298	273	248	223	198	173	148	123	98	73	48	23		
23,001	23,300	303	278	253	228	203	178	153	128	103	78	53	28	3		
23,301	23,600	283	258	233	208	183	158	133	108	83	58	33	8			
23,601 23,901	23,900 24,200	263 241	238 216	213 191	188 166	163 141	138 116	113 91	88 66	63 41	38 16	13				
23,901	24,200	220	195	170	145	120	95	70	45	20						
24,501	24,800	198	173	148	123	98	73	48	23	20						
24,801	25,100	176	151	126	101	76	51	26	1			\mathbf{N}				
25,101	25,400	154	129	104	79	54	29	4				$\mathbf{\Lambda}$				
25,401	25,700	131	106	81	56	31	6									
25,701	26,000	107	82	57	32	7										
26,001	26,300	84	59	34	9							ample:				
26,301	26,600	60 35	35 10	10							If L	ine 10	is \$23,9	980 and		
26,601 26,901	26,900 27,200	35 11	10										Form N			
27,201	27,500												nen the	tax cre	dit	
27,501	27,800										WO	uld be	\$16.			
27,801	28,100					Thic	aroa in	dicata	c no							
28,101	28,400				This area indicates no											
28,401	28,700				credit is allowable.											
28,701	29,000															
29,001	29,300															
29,301	29,600															
29,601	29,900															
29,901	30,000															

C. Find where these two numbers "meet" below to figure your credit amount. Enter on Form MO-PTS, Line 14.

Amount from Line B above or from Form MO-PTS, Line 13 - Total Real Estate Tax or 20% of Rent Paid

		270	FROM FROM FROM								1	20	1				
		376	351	326	301	276	251	226	201	176	151	126	101	76	51	26	1
		400	275	— TO -	225	200	275	250			170	150	125	100	-TO-	50	25
		400	375	350	325	300		250	225	200	175	150		100	75	50	
FROM	TO		Refund is the actual total amount of allowable real estate tax paid, not to exceed \$1,100 or rent credit equivalent not to exce MO-PTS, Line 13). Note: If you rent from a facility that does not pay property taxes, you are not eligible for a Property 1														
1 14,301	14,300 14,600	378	353	328	303	278	253	228	203	178	153	128	103	78	53	28	3
14,601	14,900	369	344	319	294	269	244	219	194	169	144	119	94	69	44	19	
14,901	15,200	359	334	309	284	259	234	209	184	159	134	109	84	59	34	9	
15,201	15,500	349	324	299	274	249	224	199	174	149	124	99	74	49	24		
15,501	15,800	339	314	289	264	239	214	189	164	139	114	89	64	39	14		
15,801	16,100	328	303	278	253	228	203	178	153	128	103	78	53	28	3		
16,101 16,401	16,400 16,700	316 305	291 280	266 255	241 230	216 205	191 180	166 155	141 130	116 105	91 80	66 55	41 30	16 5			
16,701	17,000	293	268	233	230	193	168	143	118	93	68	43	18	5			
17,001	17,300	280	255	230	205	180	155	130	105	80	55	30	5				
17,301	17,600	268	243	218	193	168	143	118	93	68	43	18					
17,601	17,900	254	229	204	179	154	129	104	79	54	29	4					
17,901	18,200	241	216	191	166	141	116	91	66	41	16						
18,201	18,500	227	202	177	152	127	102	77	52	27	2						
18,501	18,800 19,100	213	188	163	138	113	88	63	38 23	13							
18,801 19,101	19,100	198 183	173 158	148 133	123 108	98 83	73 58	48	8								
19,401	19,700	168	143	118	93	68	43	18									
19,701	20,000	152	127	102	77	52	27	2									
20,001	20,300	136	111	86	61	36	11			Ν							
20,301	20,600	119	94	69	44	19											
20,601	20,900	102	77	52	27	2											
20,901	21,200	85	60	35	10												
21,201 21,501	21,500 21,800	67 49	42 24	17							xamp						
21,301	22,100	31	6									0 is \$					
22,101	22,400	12	0									of For					
22,401	22,700								is \$225, then the tax credit								
22,701	23,000									would be \$8.							
23,001	23,300																
23,301	23,600																
23,601 23,901	23,900 24,200																
	24,200																
24,501	24,800																
24,801	25,100																
25,101	25,400																
25,401	25,700																
25,701	26,000							1		1							
26,001 26,301	26,300 26,600																
26,601	26,900							TI ·		<u>н</u> ,							
26,901	27,200								area ir			_					
27,201	27,500							crea	lit is a	llowa	ble.						
27,501	27,800																
27,801	28,100																
28,101	28,400																
28,401 28,701	28,700 29,000																
28,701	29,000																
29,301	29,600																
29,601	29,900																
29,901	30,000																

Visit our website at http://dor.mo.gov/personal/individual

In addition to electronic filing information found on our website, you can:

- Use our fill-in forms that automatically calculate
- Download Missouri and federal tax forms
- Get answers to frequently asked questions
- Pay your taxes online
- Get the status of your refund or balance due
- Get a copy of the Taxpayer Bill of Rights

Important Phone Numbers

General Inquiry Line	(573) 751-3505
Automated Refund, Balance Due, and 1099G Inquiry	(573) 526-8299
Electronic Filing Information	(573) 751-3505

Individuals with speech or hearing impairments may use TTY (800) 735-2966 or fax (573) 522-1762.

Download forms, check the status of your return, or obtain a copy of the Taxpayer Bill of Rights on our website at:

http://dor.mo.gov/personal/individual/